

4th Generation 1200 V, 15 A Silicon Carbide Schottky Diode

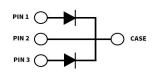
Description

With the performance advantages of a Silicon Carbide (SiC) Schottky Barrier diode, power electronics systems can expect to meet higher efficiency standards than Si-based solutions, while also reaching higher frequencies and power densities. SiC diodes can be easily paralleled to meet various application demands, without concern of thermal runaway. In combination with the reduced cooling requirements and improved thermal performance of SiC products, SiC diodes are able to provide lower overall system costs in a variety of diverse applications.









Package Types: TO-247-3 Marking: C4D15120

Features

- High-Frequency Operation
- Zero Reverse Recovery Current / Forward Recovery Voltage
- Temperature-Independent Switching Behavior
- Parallel Devices Without Thermal Runaway

Typical Applications

- Boost Diodes in PFC or DC/DC Stages
- Free Wheeling Diodes in Inverter Stages
- Switch Mode Power Supplies
- Solar Inverters
- AC/DC Converters

Maximum Ratings ($T_c = 25^{\circ}$ C Unless Otherwise Specified)

* Per Leg, ** Per Device

Parameter	Symbol	Value	Unit	Test Conditions	Notes	
Repetitive Peak Reverse Voltage	V _{RRM}	1200				
Surge Peak Reverse Voltage	V _{RSM}	1300	V			
DC Blocking Voltage	V _{DC}	1200				
		24.5/49		T _c = 25 °C		
Continuous Forward Current (Per Leg/Per Device)	I _F	12/24	Α	T _c = 135 °C	Fig. 3	
		7.5/15		T _c = 157 °C		
Repetitive Peak Forward Surge Current	 FRM	38*		T _c = 25 °C, t _p = 10 ms, Half Sine Wave		
		25*		T _c = 110 °C, t _p = 10 ms, Half Sine Wave		
Non-Repetitive Forward Surge Current	I _{FSM}	66*		T _c = 25 °C, t _p = 10 ms, Half Sine Wave	Fig. 0	
		49.5*		T _c = 110 °C, t _p = 10 ms, Half Sine Wave	Fig. 8	
Non-Repetitive Peak Forward Surge Current	l _{F,Max}	600*		T _c = 25 °C, t _p = 10 μs, Pulse		
		480*		$T_{c} = 110 {}^{\circ}\text{C}, t_{p} = 10 \mu\text{s}, \text{Pulse}$		
Power Dissipation (Per Leg/Per Device)	P _{tot}	135/270	W	T _c = 25 °C	Fig. 4	
		58.5/117		T _c = 110 °C		
i²t value	ʃi²dt	20.5*	A ² s	T _c = 25C, tp=10ms		
		12.25*		T _c = 110C, tp=10ms		
Diode dV/dt Ruggedness	dV/dt	200	V/ns	V _R = 0-960V		

Electrical Characteristics

Parameter	Symbol	Тур.	Max.	Unit	Test Conditions	Notes
Forward Voltage	V	1.5	1.8	V	I _F = 8 A, T _j = 25 °C	Fig. 1
	V _F	2.2	3		I _F = 8 A, T _j = 175 °C	
Reverse Current		35	250	μΑ	V _R = 1200 V, T _j = 25 °C	Fig. 2
	I _R	100	350		V _R = 1200 V, T _j = 175 °C	
Total Capacitive Charge	Q _c	37		nC	$V_R = 800 \text{ V, T}_j = 25 ^{\circ}\text{C}$ $I_F = 8A, \text{ di/dt} = 200A/\mu\text{s}$	Fig. 5
		560			$V_R = 0 \text{ V}, T_j = 25 \text{ °C}, f = 1 \text{ MHz}$	
Total Capacitance	С	37		pF	$V_R = 400 \text{ V}, T_j = 25 \text{ °C}, f = 1 \text{ MHz}$	Fig. 6
		27			$V_R = 800 \text{ V}, T_j = 25 \text{ °C}, f = 1 \text{ MHz}$	
Capacitance Stored Energy	E _c	10.5		μJ	V _R = 800 V	Fig. 7

Notes

SiC Schottky Diodes are majority carrier devices, so there is no reverse recovery charge.

Thermal & Mechanical Characteristics

Parameter	Symbol	Value	Unit	Notes
Thermal Resistance, Junction to Case (Typical)	R _{e, JC (TYP)}	0.56** 1.11*	°C/W	
Junction and Storage Temperature	T _j	-55 to +175	°C	
		1	Nm	M3 Screw
TO-247 Mounting Torque	-	8.8	lbf-in	6-32 Screw

^{*} Per Leg, ** Per Device

Typical Performance

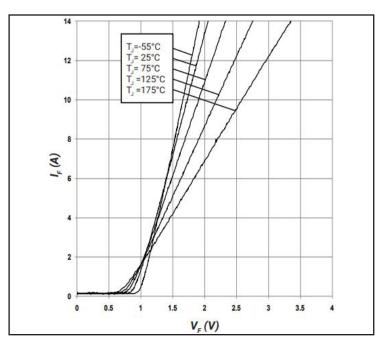
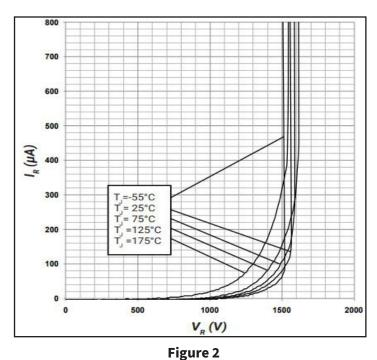


Figure 1Forward Characteristics



Reverse Characteristics

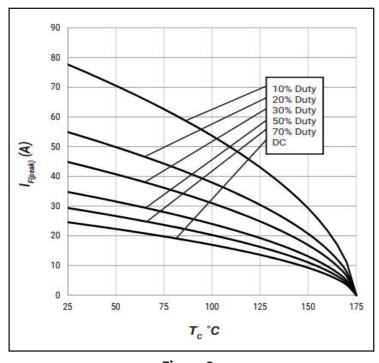


Figure 3Current Derating

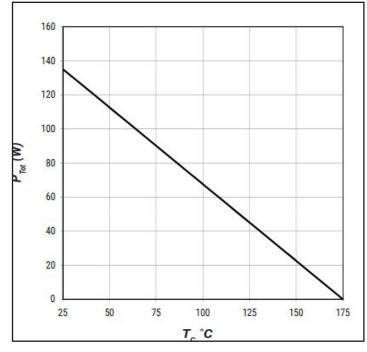
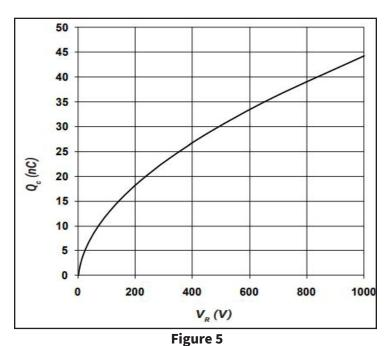
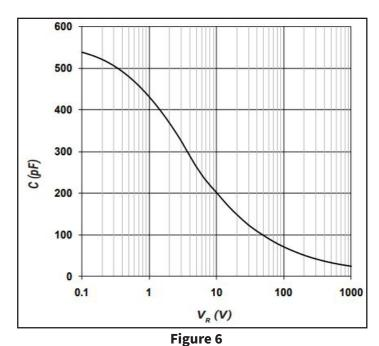


Figure 4Power Derating

Typical Performance



Total Capacitance Charge vs. Reverse Voltage



Capacitance vs. Reverse Voltage

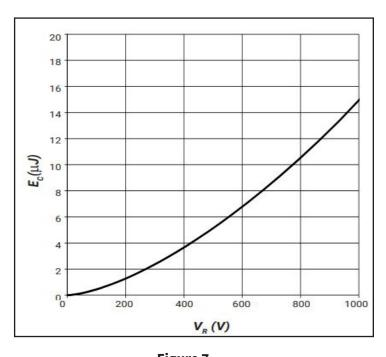


Figure 7Capacitance Stored Energy

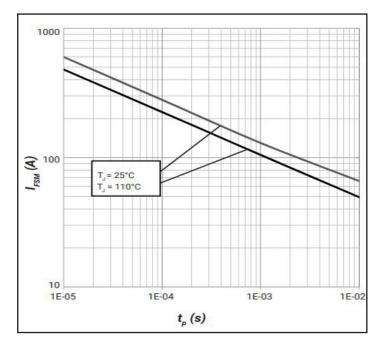


Figure 8Non-Repetitive Peak Forward Surge Current vs. Pulse Duration

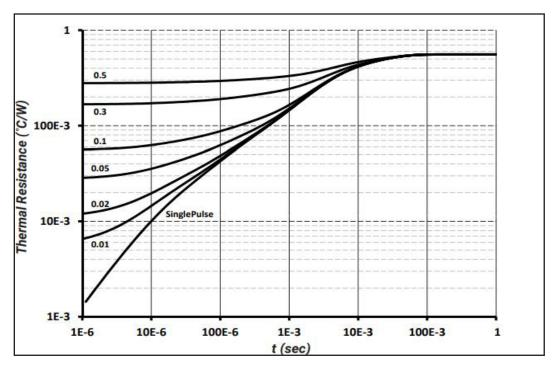
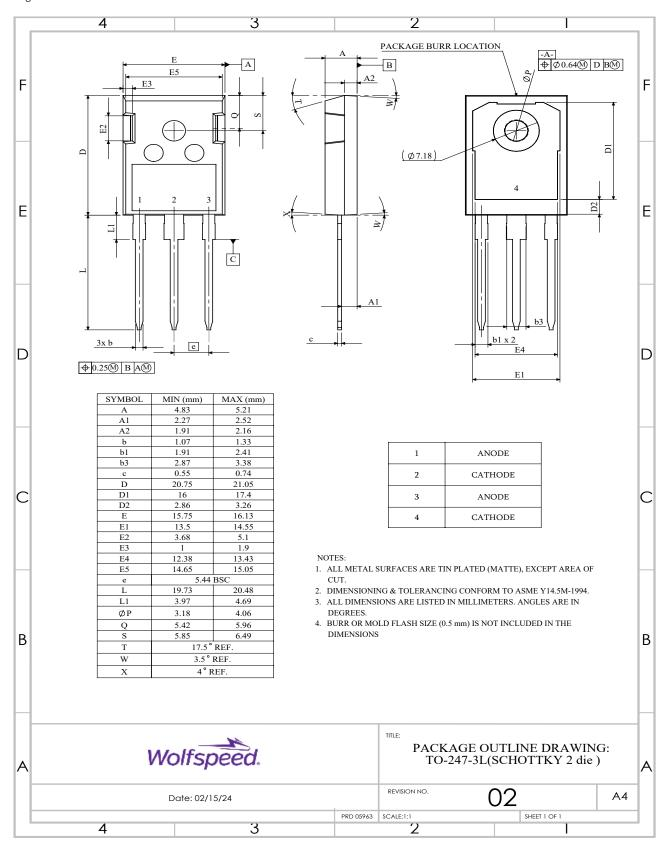


Figure 9Transient Thermal Impedance

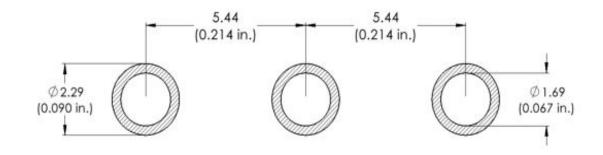
Package Dimensions & Pin-Out

Package: TO-247-3



Recommended Solder Pad Layout

Primary dimensions shown in mm.



Diode Model

$$V_{fT} = V_T + If * R_T$$

$$V_T = 0.96 + (T_J * -2.1 * 10^{-3})$$

 $R_T = 0.06 + (T_J * 8.0 * 10^{-4})$

Note: T_j = Diode Junction Temperature In Degrees Celsius, valid from 25°C to 175°C

Product Ordering Information

Order Number	Packing Type
C4D15120D	Tube

 ${\sf REACh, RoHS, and \ Halogen-Free \ compliance \ documentation \ available \ for \ this \ product.}$

Revision History

Document Version	Date of Release	Description of Changes
D	September- 2016	Initial Release
5	November-2023	Update Branding, POD, Package Image, Solder pad layout
6	September - 2024	Legal Disclaimer and POD Updated

Notes & Disclaimer

WOLFSPEED PROVIDES TECHNICAL AND RELIABILITY DATA, DESIGN RESOURCES, APPLICATION OR OTHER DESIGN ADVICE, WEB TOOLS, AND OTHER RESOURCES "AS IS" AND WITH ALL FAULTS, AND DISCLAIMS ALL WARRANTIES, EXPRESS AND IMPLIED, WITH RESPECT THERETO, INCLUDING WITHOUT LIMITATION ANY IMPLIED WARRANTIES OF MERCHANTABILITY, SUITABILITY, FITNESS FOR A PARTICULAR PURPOSE, OR NON-INFRINGEMENT OF THIRD-PARTY INTELLECTUAL PROPERTY RIGHTS.

This document and the information contained herein are subject to change without notice. Any such change shall be evidenced by the publication of an updated version of this document by Wolfspeed. No communication from any employee or agent of Wolfspeed or any third party shall effect an amendment or modification of this document. No responsibility is assumed by Wolfspeed for any infringement of patents or other rights of third parties which may result from use of the information contained herein. No license is granted by implication or otherwise under any patent or patent rights of Wolfspeed.

The information contained in this document (excluding examples, as well as figures or values that are labeled as "typical") constitutes Wolfspeed's sole published specifications for the subject product. "Typical" parameters are the average values expected by Wolfspeed in large quantities and are provided for informational purposes only. Any examples provided herein have not been produced under conditions intended to replicate any specific end use. Product performance can and does vary due to a number of factors.

This product has not been designed or tested for use in, and is not intended for use in, any application in which failure of the product would reasonably be expected to cause death, personal injury, or property damage. For purposes of (but without limiting) the foregoing, this product is not designed, intended, or authorized for use as a critical component in equipment implanted into the human body, life-support machines, cardiac defibrillators, and similar emergency medical equipment; air traffic control systems; or equipment used in the planning, construction, maintenance, or operation of nuclear facilities. Notwithstanding any application-specific information, guidance, assistance, or support that Wolfspeed may provide, the buyer of this product is solely responsible for determining the suitability of this product for the buyer's purposes, including without limitation (1) selecting the appropriate Wolfspeed products for the buyer's application, (2) designing, validating, and testing the buyer's application, and (3) ensuring the buyer's application meets applicable standards and any other legal, regulatory, and safety-related requirements.

RoHS Compliance

The levels of RoHS restricted materials in this product are below the maximum concentration values (also referred to as the threshold limits) permitted for such substances, or are used in an exempted application, in accordance with EU Directive 2011/65/EC (RoHS2), as implemented January 2, 2013. RoHS Declarations for this product can be obtained from your Wolfspeed representative or from the Product Documentation sections of www.wolfspeed. com.

REACh Compliance

REACh substances of high concern (SVHCs) information is available for this product. Since the European Chemical Agency (ECHA) has published notice of their intent to frequently revise the SVHC listing for the foreseeable future, please contact your Wolfspeed representative to ensure you get the most up-to-date REACh SVHC Declaration. REACh banned substance information (REACh Article 67) is also available upon request.

Contact info:

4600 Silicon Drive Durham, NC 27703 USA Tel: +1.919.313.5300 www.wolfspeed.com/power

© 2024 Wolfspeed, Inc. All rights reserved. Wolfspeed® and the Wolfstreak logo are registered trademarks and the Wolfspeed logo is a trademark of Wolfspeed, Inc. PATENT: https://www.wolfspeed.com/legal/patents

The information in this document is subject to change without notice.