

## **FEATURES**

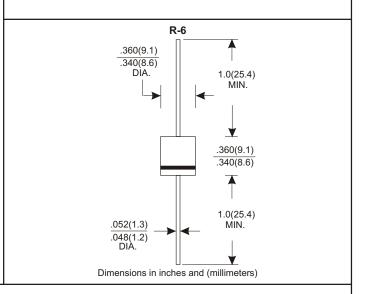
- \* Low forward voltage drop
- \* High current capability
- \* High reliability
- \* High surge current capability

## **MECHANICAL DATA**

\* Case: Molded plastic

- \* Epoxy: UL 94V-0 rate flame retardant
- \* Lead: Axial leads, solderable per MIL-STD-202, method 208 guranteed
- \* Polarity: Color band denotes cathode end
- \* Mounting position: Any \* Weight: 1.65 grams

# VOLTAGE RANGE 50 TO 1000 Volts CURRENT 6.0 Amperes



# MAXIMUM RATINGS AND ELECTRICAL CHARACTERISTICS

Rating 25°C ambient temperature unless otherwies specified. Single phase half wave, 60Hz, resistive or inductive load. For capacitive load, derate current by 20%.

TYPE NUMBER	6A05	6A1	6A2	6A4	6A6	6A8	6A10	UNITS
Maximum Recurrent Peak Reverse Voltage	50	100	200	400	600	800	1000	V
Maximum RMS Voltage	35	70	140	280	420	560	700	V
Maximum DC Blocking Voltage	50	100	200	400	600	800	1000	V
Maximum Average Forward Rectified Current						'	•	
.375"(9.5mm) Lead Length at Ta=60°C		6.0						
Peak Forward Surge Current, 8.3 ms single half sine-wave								
superimposed on rated load (JEDEC method)		200						Α
Maximum Instantaneous Forward Voltage at 6.0A		0.95						V
Maximum DC Reverse Current Ta=25°C		10.0						μА
at Rated DC Blocking Voltage Ta=100℃		400						
Typical Junction Capacitance (Note 1)		150						pF
Typical Thermal Resistance R JA (Note 2)		10						°C/W
Operating and Storage Temperature Range Тл, Тэтс		-65—+175						

#### NOTES:

- 1. Measured at 1MHz and applied reverse voltage of 4.0V D.C.
- 2. Thermal Resistance from Junction to Ambient .375" (9.5mm) lead length.

## RATING AND CHARACTERISTIC CURVES (6A05 THRU 6A10)

TIPES C. Pulse Width 300us.

10

FIG.1-TYPICAL FORWARD

CHARACTERISTICS

500

40

40

TIPES C. Pulse Width 300us.
1% Duty Cycle

1.2

FORWARD VOLTAGE,(V)

1.4

1.6

2.0

.6

FIG.2-TYPICAL FORWARD CURRENT DERATING CURVE

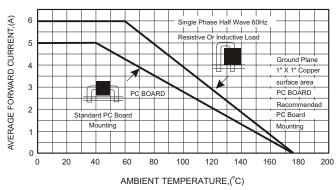


FIG.4-MAXIMUM NON-REPETITIVE FORWARD SURGE CURRENT

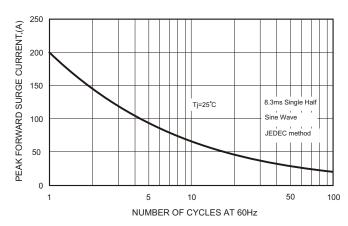


FIG.3 - TYPICAL REVERSE

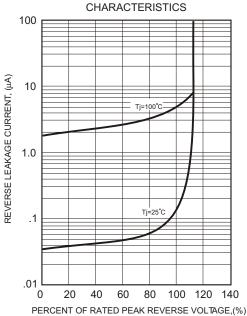


FIG.5 - TYPICAL THERMAL RESISTANCE VS. LEAD LENGTH

