

1884791

https://www.phoenixcontact.com/us/products/1884791

Please be informed that the data shown in this PDF document is generated from our online catalog. Please find the complete data in the user documentation. Our general terms of use for downloads are valid.



Contact insert, Range of articles: VARIOCON, design: VC2, housing material: PA, number of positions: 3, min. conductor cross section: 0.14 mm², max. conductor cross section: 1.5 mm², rated voltage: 250, rated current: 10 A, Connection method: Crimp connection, Contact connection type: Socket, Connectors may only be connected/disconnected when under no load.

Your advantages

- Pin and socket contacts can be used on both the plug and device sides
- · Contact carriers have two further capacitive PE contacts
- The connection data of 250 V/10 A corresponds to that of the HEAVYCON DD series
- Contact types meet the requirements of IEC 60352/DIN EN 60352

Commercial data

Item number	1884791
Packing unit	10 pc
Minimum order quantity	10 pc
Sales key	AB01
Product key	ABLACB
Catalog page	Page 39 (C-2-2013)
GTIN	4017918164867
Weight per piece (including packing)	41.36 g
Weight per piece (excluding packing)	41.36 g
Customs tariff number	85369010
Country of origin	PL



https://www.phoenixcontact.com/us/products/1884791



Technical data

Notes

General	Connectors may only be connected/disconnected when under no load.
General	Please note that full assembly with the maximum conductor cross-section can cause the sheathed cable to have an impermissibly large external diameter. Dimension the conductor cross-section depending on the number of positions.
General	The contact carriers are not suitable for installation in VC-MP-K coupling housings
Safety note	
Safety note	WARNING: The connectors may not be plugged in or disconnected under load. Ignoring the warning or improper use may damage persons and/or property.
	 WARNING: Commission properly functioning products only. The products must be regularly inspected for damage. Decommission defective products immediately. Replace damaged products. Repairs are not possible.
	 WARNING: Only electrically qualified personnel may install and operate the product. They must observe the following safety notes. The qualified personnel must be familiar with the basics of electrical engineering. They must be able to recognize and prevent danger. The relevant symbol on the packaging indicates that only personnel familiar with electrical engineering are allowed to install and operate the product.
	 The products are suitable for applications in plant, controller, and electrical device engineering.
	 When operating the connectors in outdoor applications, they must be separately protected against environmental influences.
	 Assembled products may not be manipulated or improperly opened.
	 Only use mating connectors that are specified in the technical data of the standards listed (e.g. the ones listed in the product accessories online at phoenixcontact.com/products).
	 When using the product in direct connection with third-party manufacturers, the user is responsible.
	 For operating voltages > 50 V AC, conductive connector housings must be grounded
	 Ensure that the protective or functional ground has been properly connected.
	 VDE 0100/1.97 § 411.1.3.2 and DIN EN 60 204/11.98 § 14.1.3 are applicable when combining several circuits in a cable and/or connector
	Observe the corresponding technical data. You will find information: On the product On the packing label In the supplied documentation Online at phoenixcontact.com/products under the product
	Only use tools recommended by Phoenix Contact
	The installation notes/Design In documents online on the



https://www.phoenixcontact.com/us/products/1884791

1884791



	download page at phoenixcontact.com/products must be observed for this product.
	 Use a protective cap to protect connectors that are not in use. The suitable accessories are available online in the accessory section of the product at phoenixcontact.com/products
	Operate the connector only when it is fully plugged in.
	 Ensure that when laying the cable, the tensile load on the connectors does not exceed the upper limit specified in the standards.
Observe the minimum bending reable without twisting it.	Observe the minimum bending radius of the cable. Lay the cable without twisting it.
	 The connector warms up in normal operation. Depending on the ambient conditions, the surface of the connector can continue to warm up. In this case, the user is responsible for posting warnings (e.g. DIN EN ISO 13732-1:2008-12).

Product properties

Product type	Contact insert
Product family	VARIOCON
Series	VC-D
Туре	VC2
Number of positions	3
Connection profile	30+PE
Contact material type	rolled
Insulation characteristics	
Degree of pollution	2

Electrical properties

Rated voltage (II/2)	250 V
Rated voltage (III/3)	250 V
	250 V
Nominal voltage ATD	250 (III/2.00)
Rated surge voltage	4 kV
Rated surge voltage (II/2)	2.5 kV
Rated surge voltage (III/2)	4 kV
Rated surge voltage	4 kV
Rated current	10 A
	10 A
	max. 10 A
Nominal voltage U _N	250 V

Connection data

Connection method	Crimp connection	
Conductor cross section flexible	1.5 mm²	

Dimensions



1884791

https://www.phoenixcontact.com/us/products/1884791

	Dimensional drawing	63.8 63.8 8 8 8 8 8 8 8 8 8 8 8 8 8	
	Width	63.6 mm	
	Height	33 mm	
	Length	25.4 mm	
N	lechanical characteristics		
	Contact diameter	1.6 mm	
	Contact diameter		
Ma	terial specifications		
	Color of the housing part	black	
	Material	Polyamide	
	Flammability rating according to UL 94	V0	
	Insulating material group	Illa	
	Housing material	PA	
	Contact material	CuZn	
	Contact surface material	nickel-plated	
	Contact carrier material	PA	
Cal	ple/line		
	Single wire, cross section	0.14 mm² 1.5 mm²	
	Stripping length of the individual wire	8 mm	
Ме	chanical properties		
Ν	lechanical data		
	Insertion/withdrawal cycles	>= 500	
Env	vironmental and real-life conditions		
Ambient conditions			
	Ambient temperature (operation)	-40 °C 125 °C	

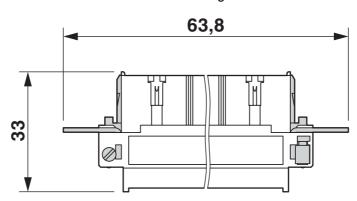
1884791

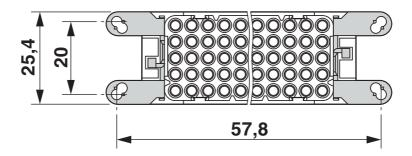
https://www.phoenixcontact.com/us/products/1884791



Drawings

Dimensional drawing



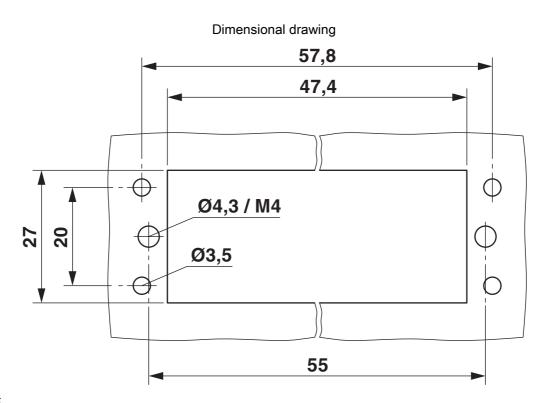


Contact insert



1884791

https://www.phoenixcontact.com/us/products/1884791



Mounting cutout



1884791

https://www.phoenixcontact.com/us/products/1884791

Approvals

To download certificates, visit the product detail page: https://www.phoenixcontact.com/us/products/1884791

.21	cUL Recognized Approval ID: FILE E 11897	6			
		Nominal voltage U _N	Nominal current I _N	Cross section AWG	Cross section mm ²
		250 V	4 A	-	-

71	UL Recognized Approval ID: FILE E 118	976			
		Nominal voltage U_N	Nominal current I _N	Cross section AWG	Cross section mm ²
		250 V	4 A	-	-

cULus Recognized



1884791

https://www.phoenixcontact.com/us/products/1884791

Classifications

ECLASS

E	CLASS-11.0	27440223
E	CLASS-12.0	27440223
E	CLASS-13.0	27440223
ETIM		
E.	TIM 9.0	EC003557
UNSF	PSC	
U	NSPSC 21.0	39121400



1884791

https://www.phoenixcontact.com/us/products/1884791

Environmental product compliance

EU RoHS

Fulfills EU RoHS substance requirements	Yes
Exemption	6(c)
China RoHS	
Environment friendly use period (EFUP)	EFUP-50
	An article-related China RoHS declaration table can be found in the download area for the respective article under "Manufacturer declaration". For all articles with EFUP-E, no China RoHS declaration table issued and required.
EU REACH SVHC	
REACH candidate substance (CAS No.)	Lead(CAS: 7439-92-1)
SCIP	13608e8e-e8dc-4324-a6a7-f982498b5fd0



1884791

https://www.phoenixcontact.com/us/products/1884791

Accessories

VC-D-AF - Panel-mount flange

1855319

https://www.phoenixcontact.com/us/products/1855319



Panel mounting flange for screw locking, for fixing the crimp contact insert to the housing panel, with two M3 threaded holes and one M4 threaded hole

CK1,6-BR-1,00BU OIC AG - Crimp contact

1004381

https://www.phoenixcontact.com/us/products/1004381



Crimp contact, contact diameter: 1.6 mm, rolled, Socket, contact material: Cu alloy, nickel-plated, contact surface: silver-plated, connection cross section: 0. $34~\text{mm}^2$... $1~\text{mm}^2$, AWG 22~... 17, Taped products



1884791

https://www.phoenixcontact.com/us/products/1884791

CK1,6-BR-2,50BU OIC AG - Crimp contact

1004383

https://www.phoenixcontact.com/us/products/1004383



Crimp contact, contact diameter: 1.6 mm, rolled, Socket, contact material: Cu alloy, nickel-plated, contact surface: silver-plated, connection cross section: 1.5 mm 2 ... 2.5 mm 2 , AWG 16 ... 14, Taped products

CK1,6-ER-1,00BU OIC AG - Crimp contact

1004362

https://www.phoenixcontact.com/us/products/1004362



Crimp contact, contact diameter: 1.6 mm, rolled, Socket, contact material: Cu alloy, nickel-plated, contact surface: silver-plated, connection cross section: 0. $34 \text{ mm}^2 \dots 1 \text{ mm}^2$, AWG 22 ... 17



1884791

https://www.phoenixcontact.com/us/products/1884791

CK1,6-ER-2,50BU OIC AG - Crimp contact

1004366

https://www.phoenixcontact.com/us/products/1004366



Crimp contact, contact diameter: 1.6 mm, rolled, Socket, contact material: Cu alloy, nickel-plated, contact surface: silver-plated, connection cross section: 1.5 mm 2 ... 2.5 mm 2 , AWG 16 ... 14

EWR - Contact insertion and removal tool

1665075

https://www.phoenixcontact.com/us/products/1665075



Contact insertion and removal tool, Range of articles: VARIOCON, min. conductor cross section: $0.14~\text{mm}^2$, max. conductor cross section: $0.56~\text{mm}^2$, Contact connection type: Socket + pin



1884791

https://www.phoenixcontact.com/us/products/1884791

CRIMPFOX-P CK 1.6 ER 2.5 OIC-L - Crimping pliers

1069228

https://www.phoenixcontact.com/us/products/1069228



Crimping pliers, for rolled contacts CK 1,6-ER... OIC, cross section: 0.14 ... 2.5 $\,$ mm². Unlockable pressure lock, precise parallel crimping, front entry, B crimp, incl. positioning tool

UNIFOX MT-CK 1.6/2.5 - Assembly tool

1089092

https://www.phoenixcontact.com/us/products/1089092



Assembly tool, for CK 1.6... crimp contacts for small conductor cross sections

Phoenix Contact 2024 © - all rights reserved https://www.phoenixcontact.com

Phoenix Contact USA 586 Fulling Mill Road Middletown, PA 17057, United States (+717) 944-1300 info@phoenixcon.com