# **High Speed InGaAs Pin Photodiodes**



### **Key Features**

- Available in various packages
- 100, 350 μm diameters
- High responsivity at 1300 and 1500 nm
- Low capacitance for high bandwidths (to 3.5 GHz)

#### Overview

This series of high speed InGaAs photodiodes is designed for use in OEM fiber-optic communications systems and high-speed receiver applications including trunk line, LAN, fiber-in-the-loop and data communications. Ceramic sub- mount packages are available for easy integration into high speed SONET, FDDI, data link receiver modules, or as back facet power monitors in laser diode modules.

Available in hermetic TO-18 packages, in connectorized receptacle packages with industry standard FC or SC connectors, or in fibered TO-18 package, these photodiodes are designed to function with either single or multimode fibers. Receptacle packages use a ball-lens TO-18 package to maximize coupling efficiency. All devices are planar passivated and feature proven, high reliability mounting and contacting.

Recognizing that different applications have different performance requirements, Excelitas offers a wide range of customization of these photodiodes to meet your design challenges. Responsivity and noise screening, custom device testing and packaging are among many of the application-specific solutions available

## **Applications**

- Telecommunications
- Instrumentation
- Data transmission
- High speed switching
- Data links and LANs

# **High Speed InGaAs PIN Photodiodes**

**Table 1 – Mechanical and Optical Characteristics** 

|                            | C30617   | C30618  | Unit |
|----------------------------|--|---|------|
| Shape                      | Circular   | Circular  |      |
| Useful Area                | 0.008  | 0.096   | mm²  |
| Useful Diameter            | 100  | 350   | μm   |
| Package Types <sup>1</sup> | TO-18, Rectangular ceramic,<br>FC, SC receptacle<br>Pigtailed design | TO-18,<br>Rectangular ceramic,<br>FC receptacle |      |
| Window Type                | Ball Lens Glass  | Flat Glass                                      |      |

<sup>&</sup>lt;sup>1</sup> See Figures 5 to 10 for package dimension details.

## Table 2 – Ordering Guide

| Package Type                       | C30617   | C30618      |  |  |
|------------------------------------|--|-------------|--|--|
| TO-18 ball glass lens              | C30617BH   |             |  |  |
| TO-18 flat glass lens              | C30617GH   | C30618GH    |  |  |
| Rectangular ceramic                | C30617ECERH  | C30618ECERH |  |  |
| TO-18 ball lens with FC receptacle | C30617BFCH   | C30618BFCH  |  |  |
| TO-18 ball lens with SC receptacle | C30617BSCH   |             |  |  |
| Pigtailed design                   | C30617BQC-04-LC/FC (other fiber options available) |             |  |  |

### Warranty

A standard 12-month warranty following shipment applies. Any warranty is null and void if the photodiode window has been opened.

# **High Speed InGaAs PIN Photodiodes**

## Table 4 – Electro-Optical Characteristics (C30617, C30618)

 $T_A$  = 22°C, @  $V_R$  =  $V_{op}$  typical (5V) unless otherwise stated

| Parameter  | Symbol          | bol C30617   |              | C30618  |              |              | Unit    |        |
|--|-----------------|--------------|--------------|---------|--------------|--------------|---------|--------|
|  | 1               | Minimum      | Typical      | Maximum | Minimum      | Typical      | Maximum |        |
| Operating Voltage  | V <sub>op</sub> |              | 5            |         |              | 5            |         | V      |
| Breakdown Voltage  | $V_{br}$        | 25           | 100          |         | 25           | 80           |         | V      |
| Responsivity at 1300 nm<br>TO-18 ceramic<br>FC/SC receptacle <sup>1</sup>  |                 | 0.80<br>0.65 | 0.90<br>0.75 |         | 0.80<br>0.65 | 0.90<br>0.75 |         | A/W    |
| Responsivity at 1550 nm<br>TO-18 ceramic<br>FC/ SC receptacle <sup>1</sup> |                 | 0.85<br>0.70 | 0.95<br>0.80 |         | 0.85<br>0.70 | 0.95<br>0.80 |         | A/W    |
| Dark Current   | i <sub>d</sub>  |              | <1.0         | 2.0     |              | <1.0         | 5.0     | nA     |
| Spectral Noise Current<br>(10KHz, 1.0 Hz)                                  | i <sub>n</sub>  |              | <0.02        | 0.15    |              | <0.02        | 0.20    | pA/√Hz |
| Capacitance<br>V <sub>R</sub> = 5V<br>V <sub>R</sub> = 25V                 | С               |              | <br>0.45     | 1.0<br> |              | <br>3.7      | 6.0<br> | pF     |
| Rise Time  | t <sub>r</sub>  |              | 0.07         | 0.5     |              | 0.5          | 1.0     | ns     |
| Fall Time  | t <sub>f</sub>  |              | 0.07         | 0.5     |              | 0.5          | 1.0     | ns     |
| Bandwidth (-3 <sub>dB</sub> , $R_L = 50\Omega$ )                           | BW              |              | 3.5          |         |              | 0.75         |         | GHz    |
| Maximum Forward Current  |                 |              |              | 10      |              |              | 10      | mA     |
| Power Dissipation  |                 |              |              | 100     |              |              | 100     | mW     |
| Storage Temperature <sup>2</sup>   |                 | -60          |              | 125     | -60          |              | 125     | °C     |
| Operating Temperature <sup>2</sup>   |                 | -40          |              | 125     | -40          |              | 125     | °C     |

Coupled from 62.5  $\mu$ m, 0.28NA, graded index multi-mode fiber using 1300 nm SLED source. Maximum storage and operating temperature of connectorized/receptacle devices is +85°C.

# **High Speed InGaAs PIN Photodiodes**

Figure 1 – Typical Quantum Efficiency as a function of Wavelength

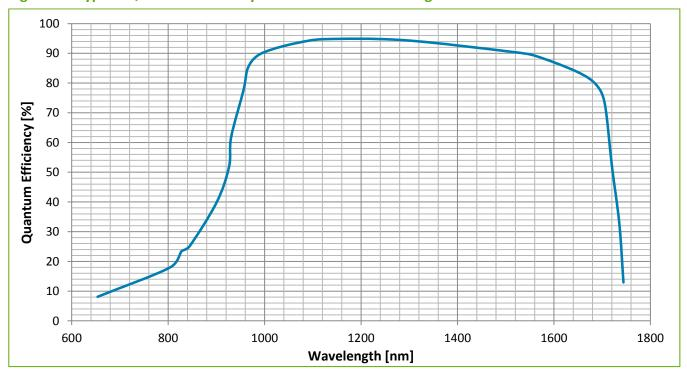
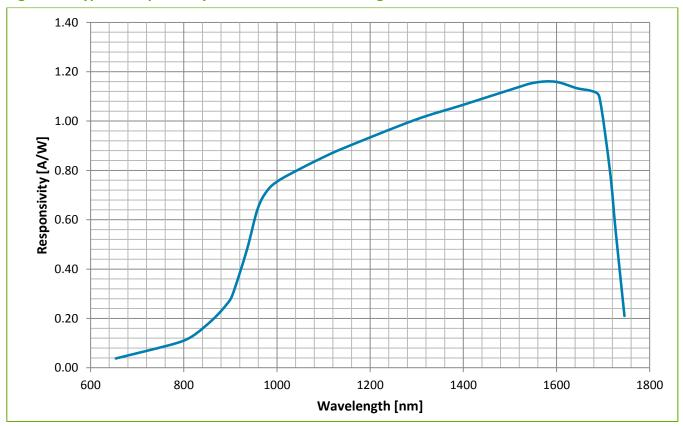


Figure 2 – Typical Responsivity as a function of Wavelength



# **High Speed InGaAs PIN Photodiodes**

Figure 3 – Typical Capacitance as a function of Operating Voltage,  $V_{\text{op}}$ 

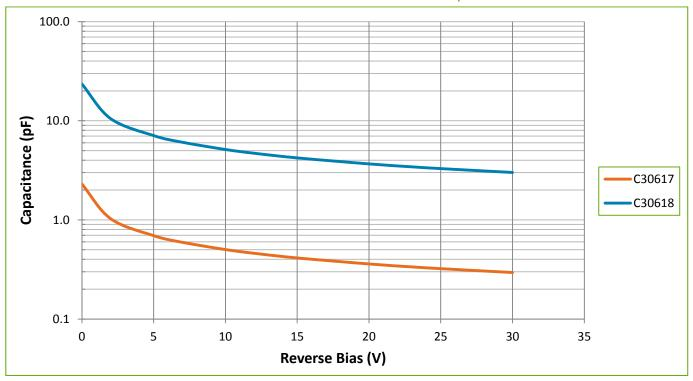
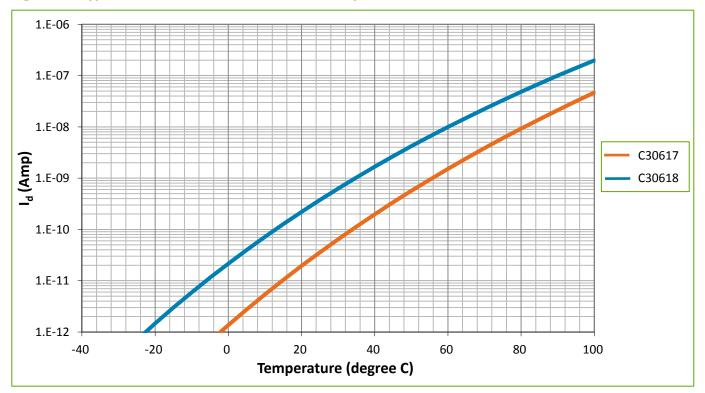
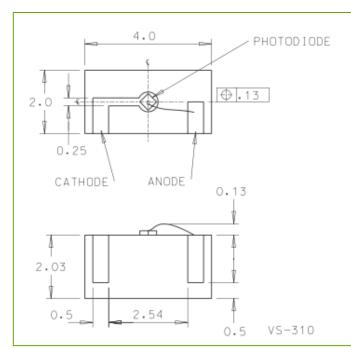


Figure 4 – Typical Dark Current as a function of Temperature



## **High Speed InGaAs PIN Photodiodes**



0.76 3.76 0.76 NOM 4.72 PIN 1: CASE/GROUND PIN 2: CATHODE PIN 3: ANODE

Figure 5 Package dimension for rectangular ceramic ECERH types, in mm, for reference only

Figure 6 Package dimension for TO-18 ball lens BH types, in mm, for reference only

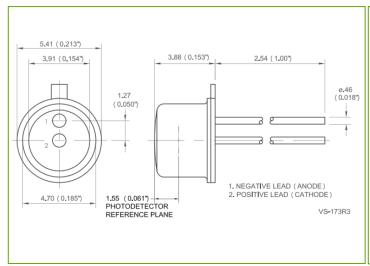


Figure 7 Package dimension for TO-18 flat glass lens GH types, in mm (inches), for reference only

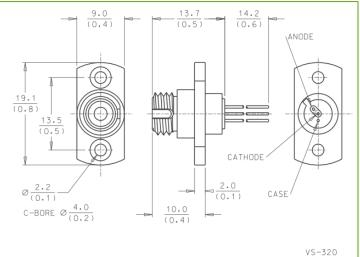
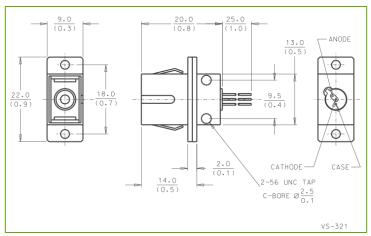


Figure 8 Package dimension for TO-18 ball lens FC receptacle BFC types, in mm (inches), for reference only

## **High Speed InGaAs PIN Photodiodes**



\*TO END OF FIBER OR TIP OF CONNECTOR -\*1500 -25.0 ANODE CATHODE 900µm FIBER JACKET OUTER DIA VS-322

Figure 9 Package dimension for TO-18 ball lens SC receptacle BSC types, in mm (inches), for reference only

Figure 10 Package dimension for TO-18 ball lens fiber pigtail types, in mm (inches), for reference only

## **RoHS Compliance**

These InGaAs PIN Photodiodes are designed and built to be fully compliant with the European Union Directive 2011/65/EU – Restriction of the use of certain Hazardous Substances (RoHS) in Electrical and Electronic equipment.



### **About Excelitas Technologies**

Excelitas Technologies is a global technology leader focused on delivering innovative, customized solutions to meet the lighting, detection and other high-performance technology needs of OEM customers.

Excelitas has a long and rich history of serving our OEM customer base with optoelectronic sensors and modules for more than 45 years beginning with PerkinElmer, EG&G, and RCA. The constant throughout has been our innovation and commitment to delivering the highest quality solutions to our customers worldwide.

From aerospace and defense to analytical instrumentation, clinical diagnostics, medical, industrial, and safety and security applications, Excelitas Technologies is committed to enabling our customers' success in their specialty end-markets. Excelitas Technologies has approximately 5,000 employees in North America, Europe and Asia, serving customers across the world.

#### **Excelitas Technologies**

22001 Dumberry Road Vaudreuil-Dorion, Quebec Canada J7V 8P7 Telephone: (+1) 450 424 3300 Toll-free: (+1) 800 775 6786 Fax: (+1) 450 424 3345 detection@excelitas.com

#### **Excelitas Technologies** GmbH & Co. KG

Wenzel-Jaksch-Str. 31 D-65199 Wiesbaden Germany Telephone: (+49) 611 492 430 Fax: (+49) 611 492 165 detection.europe@excelitas.com

#### Excelitas Technologies Singapore, Pte. Ltd.

8 Tractor Road Singapore 627969 Telephone: (+65) 6775 2022 (Main number)

Telephone: (+65) 6770 4366 (Customer Service) Fax: (+65) 6778-1752

detection.asia@excelitas.com



For a complete listing of our global offices, visit www.excelitas.com/locations

© 2015 Excelitas Technologies Corp. All rights reserved. The Excelitas logo and design are registered trademarks of Excelitas Technologies Corp. All other trademarks not owned by Excelitas Technologies or its subsidiaries that are depicted herein are the property of their respective owners. Excelitas reserves the right to change this document at any time without notice and disclaims liability for editorial, pictorial or typographical errors.