

2905156

https://www.phoenixcontact.com/us/products/2905156

Please be informed that the data shown in this PDF document is generated from our online catalog. Please find the complete data in the user documentation. Our general terms of use for downloads are valid.



Networkable hybrid motor starter for starting 3~ AC motors up to 500 V AC, output current: 9 A, emergency stop function, adjustable overload shutdown, and screw connection, DIN rail connector provided.

Your advantages

- 22.5 mm wide
- Safety level in accordance with IEC 61508-1: SIL 3, ISO 13849: PL e
- · Reduction in wiring
- · Space saving
- · Long service life
- · 3-phase loop bridges
- · Adjustable current for bimetal function
- · Low-wear switching

Commercial data

Item number	2905156
Packing unit	1 pc
Minimum order quantity	1 pc
Sales key	C478
Product key	CK7433
Catalog page	Page 30 (C-5-2019)
GTIN	4046356920148
Weight per piece (including packing)	305.1 g
Weight per piece (excluding packing)	282.7 g
Customs tariff number	85371098
Country of origin	DE



2905156

https://www.phoenixcontact.com/us/products/2905156

Technical data

Product properties

Product type	Hybrid motor starters
Product family	CONTACTRON
Operating mode	100% operating factor
Data management status	
Article revision	05

Electrical properties

Number of phases	3
Motor starter type	Direct starter
Switching frequency	≤ 2 Hz (Load-dependent)
Maximum power dissipation for nominal condition	12 W
Switching frequency	≤ 2 Hz (Load-dependent)
Maximum power dissipation	7 W
Minimum power dissipation	0.88 W
Coordination type	1

Supply

Rated control circuit supply voltage U _S	24 V DC
Control supply voltage range	19.2 V DC 30 V DC
Rated control supply current I _S	60 mA
Protective circuit	Surge protection
	Reverse polarity protection; Parallel polarity protection diode

Insulation characteristics

Rated insulation voltage	550 V
Rated surge voltage	6 kV
Overvoltage category	III
Degree of pollution	2
Insulation characteristics between the control input and control supply voltage, and auxiliary circuit to the main circuit	Safe isolation (IEC 60947-1)
Isolation characteristics between the control input and control supply voltage to auxiliary circuit	Safe isolation (IEC 60947-1) in the auxiliary circuit ≤ 300 V AC

Emergency tripping

Operate threshold	> 60 A
Response time	< 0.5 s

Input data

Control

Input name	Enable input



2905156

https://www.phoenixcontact.com/us/products/2905156

Note	The enable input is compatible with signals with blanking (semiconductor output signals with test pulse with max. 3 ms duration), unblanking pulses of max. 4 ms are tolerated without adversely affecting the safety function.
Rated actuating voltage U _C	24 V DC
Triggering voltage range	19.2 V DC 30 V DC
Rated actuating current I _C	7 mA
Switching threshold	9.6 V ("0" signal)
	19.2 V ("1" signal)
Switching level	< 5 V DC (For EMERGENCY STOP)
Typical turn-off time	< 30 ms
Protective circuit	Reverse polarity protection

Output data

AC output

•	
Rated operating voltage U _e	500 V AC
Operating voltage range	42 V AC 550 V AC
Rated operating current I _e	9 A (AC-51)
	7 A (AC-53a)
Mains frequency	50/60 Hz
Load current range	1.5 A 9 A (see to derating)
Trigger characteristic in acc. with IEC 60947-4-2	Class 10A
Cooling time	20 min. (for auto reset)
Leakage current	0 mA
Protective circuit	Surge protection; Varistor

Connection data

Control circuits

Connection method	Screw connection
Stripping length	8 mm
Screw thread	M3
Conductor cross section rigid	0.2 mm ² 2.5 mm ²
Conductor cross section flexible	0.2 mm ² 2.5 mm ²
Conductor cross section AWG	24 14
Tightening torque	0.5 Nm 0.6 Nm
	5 lb _F in 7 lb _F in.

Load circuit

Connection method	Screw connection
Stripping length	8 mm
Screw thread	M3
Conductor cross section rigid	0.2 mm² 2.5 mm²
Conductor cross section flexible	0.2 mm² 2.5 mm²
Conductor cross section AWG	24 14



2905156

https://www.phoenixcontact.com/us/products/2905156

	0.5.11
Tightening torque	0.5 Nm 0.6 Nm
	5 lb _f in 7 lb _f in.
gnaling	
Status display	LED (yellow)
Operating voltage display	Green LED
Error indication	Red LED
mensions	
Width	22.5 mm
Height	107 mm
Depth	114 mm
aterial specifications	
	\(\(\langle \) \(\langle \)
Flammability rating according to UL 94	V0 (Housing)
nvironmental and real-life conditions	
Ambient conditions	
Degree of protection	IP20
Ambient temperature (operation)	-5 °C 60 °C (observe derating)
,	` -
Ambient temperature (storage/transport)	-40 °C 80 °C
Ambient temperature (storage/transport)	-40 °C 80 °C
Ambient temperature (storage/transport) Altitude pprovals	-40 °C 80 °C
Ambient temperature (storage/transport) Altitude pprovals UKCA	-40 °C 80 °C ≤ 2000 m
Ambient temperature (storage/transport) Altitude oprovals UKCA Certificate	-40 °C 80 °C ≤ 2000 m
Ambient temperature (storage/transport) Altitude oprovals UKCA Certificate ATEX	-40 °C 80 °C ≤ 2000 m UKCA-compliant
Ambient temperature (storage/transport) Altitude oprovals UKCA Certificate ATEX	-40 °C 80 °C ≤ 2000 m UKCA-compliant © II (2) G [Ex eb] [Ex db] [Ex pxb]
Ambient temperature (storage/transport) Altitude oprovals UKCA Certificate ATEX Identification	-40 °C 80 °C ≤ 2000 m UKCA-compliant
Ambient temperature (storage/transport) Altitude oprovals UKCA Certificate ATEX Identification Certificate	-40 °C 80 °C ≤ 2000 m UKCA-compliant
Ambient temperature (storage/transport) Altitude oprovals UKCA Certificate ATEX Identification Certificate UL approval	-40 °C 80 °C ≤ 2000 m UKCA-compliant □ II (2) G [Ex eb] [Ex db] [Ex pxb] □ II (2) D [Ex tb] [Ex pb] PTB 15 ATEX 3000
Ambient temperature (storage/transport) Altitude oprovals UKCA Certificate ATEX Identification Certificate UL approval	-40 °C 80 °C ≤ 2000 m UKCA-compliant ⑤ II (2) G [Ex eb] [Ex db] [Ex pxb] ⑥ II (2) D [Ex tb] [Ex pb] PTB 15 ATEX 3000 NLDX.E228652
Ambient temperature (storage/transport) Altitude oprovals UKCA Certificate ATEX Identification Certificate UL approval Certificate	-40 °C 80 °C ≤ 2000 m UKCA-compliant ⑤ II (2) G [Ex eb] [Ex db] [Ex pxb] ⑥ II (2) D [Ex tb] [Ex pb] PTB 15 ATEX 3000 NLDX.E228652
Ambient temperature (storage/transport) Altitude oprovals UKCA Certificate ATEX Identification Certificate UL approval Certificate Safety Integrity Level (SIL, IEC 61508)	-40 °C 80 °C ≤ 2000 m UKCA-compliant ② II (2) G [Ex eb] [Ex db] [Ex pxb] ③ II (2) D [Ex tb] [Ex pb] PTB 15 ATEX 3000 NLDX.E228652 NRNT.E172140
Ambient temperature (storage/transport) Altitude oprovals UKCA Certificate ATEX Identification Certificate UL approval Certificate Safety Integrity Level (SIL, IEC 61508) Identification	-40 °C 80 °C ≤ 2000 m UKCA-compliant □ II (2) G [Ex eb] [Ex db] [Ex pxb] □ II (2) D [Ex tb] [Ex pb] PTB 15 ATEX 3000 NLDX.E228652 NRNT.E172140
Ambient temperature (storage/transport) Altitude oprovals UKCA Certificate ATEX Identification Certificate UL approval Certificate Safety Integrity Level (SIL, IEC 61508) Identification Note	-40 °C 80 °C ≤ 2000 m UKCA-compliant □ II (2) G [Ex eb] [Ex db] [Ex pxb] □ II (2) D [Ex tb] [Ex pb] PTB 15 ATEX 3000 NLDX.E228652 NRNT.E172140
Ambient temperature (storage/transport) Altitude Oprovals UKCA Certificate ATEX Identification Certificate UL approval Certificate Safety Integrity Level (SIL, IEC 61508) Identification Note Safety Integrity Level (SIL, IEC 61508)	-40 °C 80 °C ≤ 2000 m UKCA-compliant ⑤ II (2) G [Ex eb] [Ex db] [Ex pxb] ⑤ II (2) D [Ex tb] [Ex pb] PTB 15 ATEX 3000 NLDX.E228652 NRNT.E172140 ≤ 3 Safe shutdown
Ambient temperature (storage/transport) Altitude oprovals UKCA Certificate ATEX Identification Certificate UL approval Certificate Safety Integrity Level (SIL, IEC 61508) Identification Note Safety Integrity Level (SIL, IEC 61508) Identification	-40 °C 80 °C ≤ 2000 m UKCA-compliant ⑤ II (2) G [Ex eb] [Ex db] [Ex pxb] ⑤ II (2) D [Ex tb] [Ex pb] PTB 15 ATEX 3000 NLDX.E228652 NRNT.E172140 ≤ 3 Safe shutdown



2905156

https://www.phoenixcontact.com/us/products/2905156

Note	Safe shutdown
Category (ISO 13849)	
Identification	≤ 3
Note	Safe shutdown
JL data	
SCCR	100 kA (480 V AC (fuse: 30 A class CC/30 A class J (high fault)))
	5 kA (480 V AC (fuse: 20 A RK5 (standard fault)))
FLA	7.6 A (480 V AC)
Group installation	20 A (class RK5, SCCR 5kA (480 V AC), #24 - 14 AWG max. solid and stranded)
	30 A (class CC or J, SCCR 100kA (480 V AC), #24 - 14 AWG max, solid and stranded)
Category code	NLDX / NRNT
Horsepower ratings	2 hp (208 V AC)
	2 hp (230 V AC)
	2 hp (240 V AC)
	5 hp (480 V AC)

Standards and regulations

Standards/regulations

Standards/regulations	IEC 60947-1
	EN 60947-4-2
	IEC 61508
	ISO 13849

Mounting

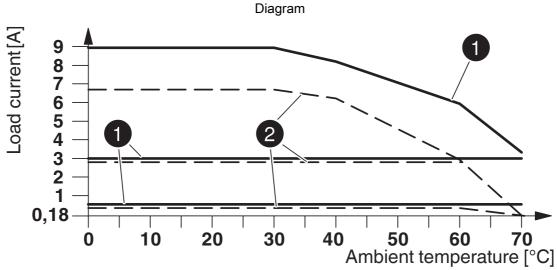
Mounting type	DIN rail mounting
Assembly note	alignable, for spacing see derating
Mounting position	vertical (horizontal DIN rail, motor output below)



2905156

https://www.phoenixcontact.com/us/products/2905156

Drawings

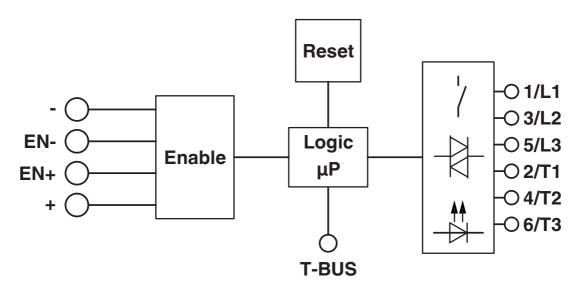


1 = aligned with > 20 mm spacing

2 = aligned without spacing

Derating diagram

Block diagram





2905156

https://www.phoenixcontact.com/us/products/2905156

Approvals

To download certificates, visit the product detail page: https://www.phoenixcontact.com/us/products/2905156



IECEE CB Scheme

Approval ID: DE1-60807



EAC

Approval ID: RU*C-DE.*08.B.00520*



UL Listed

Approval ID: FILE E 172140



CCC

Approval ID: 2016010304900298



cUL Listed

Approval ID: FILE E 172140



cUL Listed

Approval ID: E228652



UL Listed

Approval ID: E228652



ATEX

Approval ID: PTB 15 ATEX 3000



2905156

https://www.phoenixcontact.com/us/products/2905156

Classifications

ECLASS

	ECLASS-11.0	27370905			
	ECLASS-13.0	27370905			
	ECLASS-12.0	27370905			
ETIM					
	ETIM 9.0	EC001037			
UNSPSC					
	UNSPSC 21.0	25173900			



2905156

https://www.phoenixcontact.com/us/products/2905156

Environmental product compliance

EU RoHS

Fulfills EU RoHS substance requirements	Yes			
Exemption	7(a), 7(c)-I			
China RoHS				
Environment friendly use period (EFUP)	EFUP-50			
	An article-related China RoHS declaration table can be found in the download area for the respective article under "Manufacturer declaration". For all articles with EFUP-E, no China RoHS declaration table issued and required.			
EU REACH SVHC				
REACH candidate substance (CAS No.)	Lead(CAS: 7439-92-1)			
SCIP	015146b1-af0b-42fd-8da8-756cbeb23b5b			



2905156

https://www.phoenixcontact.com/us/products/2905156

Mandatory accessories

EM-PB-GATEWAY-IFS - Data interface

2297620

https://www.phoenixcontact.com/us/products/2297620



Gateway for the connection of up to 32 INTERFACE system devices to a higher-level controller via PROFIBUS DP. The INTERFACE system devices are connected to the Gateway via DIN rail connectors, the DIN rail connectors are provided.

EM-CAN-GATEWAY-IFS - Data interface

2901504

https://www.phoenixcontact.com/us/products/2901504



Gateway for the connection of up to 32 INTERFACE system devices to a higher-level controller via CANopen®. The INTERFACE system devices are connected to the Gateway via DIN rail connectors, the DIN rail connectors are provided.



2905156

https://www.phoenixcontact.com/us/products/2905156

EM-MODBUS-GATEWAY-IFS - Data interface

2901528

https://www.phoenixcontact.com/us/products/2901528



Gateway for the connection of up to 32 INTERFACE system devices via Modbus/TCP to a higher-level controller. The INTERFACE system devices are connected to the Gateway via DIN rail connectors, the DIN rail connectors are provided.

EM-PNET-GATEWAY-IFS - Data interface

2904472

https://www.phoenixcontact.com/us/products/2904472



Gateway for the connection of up to 32 INTERFACE system devices via PROFINET to a higher-level controller. The INTERFACE system devices are connected to the Gateway via DIN rail connectors, the DIN rail connectors are provided.



2905156

https://www.phoenixcontact.com/us/products/2905156

EM-ETH-GATEWAY-IFS - Data interface

2901988

https://www.phoenixcontact.com/us/products/2901988



Gateway for the connection of up to 32 INTERFACE system devices to a higher-level controller via EtherNet/IP $^{\text{TM}}$. The INTERFACE system devices are connected to the Gateway via DIN rail connectors, the DIN rail connectors are provided.

EM-PSAFE-GATEWAY-IFS - Data interface

1188207

https://www.phoenixcontact.com/us/products/1188207



Gateway for connecting up to 15 INTERFACE system devices to a higher-level secure controller via PROFIsafe. The system devices are connected to the gateway via DIN rail connectors. The DIN rail connectors are provided.

Accessories



2905156

https://www.phoenixcontact.com/us/products/2905156

BRIDGE- 2 - Bridge

2900746

https://www.phoenixcontact.com/us/products/2900746

3-phase loop bridge for CONTACTRON modules, with screw connection and 22. $\,$ 5 mm housing width, connecting cable: 0.3 m, with ferrules.



BRIDGE- 3 - Bridge

2900747

https://www.phoenixcontact.com/us/products/2900747

3-phase loop bridge for 3 CONTACTRON modules, with screw connection and 22.5 mm housing width, connecting cable: 0.3 m, with ferrules.





2905156

https://www.phoenixcontact.com/us/products/2905156

BRIDGE- 4 - Bridge

2900748

https://www.phoenixcontact.com/us/products/2900748

3-phase loop bridge for 4 CONTACTRON modules, with screw connection and 22.5 mm housing width, connecting cable: 0.3 m, with ferrules.



BRIDGE- 5 - Bridge

2900749

https://www.phoenixcontact.com/us/products/2900749

3-phase loop bridge for 5 CONTACTRON modules, with screw connection and 22.5 mm housing width, connecting cable: $0.3 \, \text{m}$, with ferrules.





2905156

https://www.phoenixcontact.com/us/products/2905156

BRIDGE- 6 - Bridge

2900750

https://www.phoenixcontact.com/us/products/2900750

3-phase loop bridge for 6 CONTACTRON modules, with screw connection and 22.5 mm housing width, connecting cable: $0.3 \, \text{m}$, with ferrules.



BRIDGE-7 - Bridge

2900751

https://www.phoenixcontact.com/us/products/2900751

3-phase loop bridge for 7 CONTACTRON modules, with screw connection and 22.5 mm housing width, connecting cable: $0.3 \, \text{m}$, with ferrules.





2905156

https://www.phoenixcontact.com/us/products/2905156

BRIDGE-8 - Bridge

2900752

https://www.phoenixcontact.com/us/products/2900752

3-phase loop bridge for 8 CONTACTRON modules, with screw connection and 22.5 mm housing width, connecting cable: 0.3 m, with ferrules.



BRIDGE-9-Bridge

2900753

https://www.phoenixcontact.com/us/products/2900753

3-phase loop bridge for 9 CONTACTRON modules, with screw connection and 22.5 mm housing width, connecting cable: $0.3 \, \text{m}$, with ferrules.





2905156

https://www.phoenixcontact.com/us/products/2905156

BRIDGE-10 - Bridge

2900754

https://www.phoenixcontact.com/us/products/2900754

3-phase loop bridge for 10 CONTACTRON modules, with screw connection and 22.5 mm housing width, connecting cable: 0.3 m, with ferrules.



BRIDGE- 2-1M - Bridge

2901542

https://www.phoenixcontact.com/us/products/2901542

3-phase loop bridge for 2 CONTACTRON modules, with screw connection and 22.5 mm housing width, connecting cable: 1 m





2905156

https://www.phoenixcontact.com/us/products/2905156

BRIDGE- 3-1M - Bridge

2901655

https://www.phoenixcontact.com/us/products/2901655



3-phase loop bridge for 3 CONTACTRON modules, with screw connection and 22.5 mm housing width, connecting cable: 1 m $\,$

BRIDGE- 4-1M - Bridge

2901658

https://www.phoenixcontact.com/us/products/2901658

3-phase loop bridge for 4 CONTACTRON modules, with screw connection and 22.5 mm housing width, connecting cable: 1 m $\,$





2905156

https://www.phoenixcontact.com/us/products/2905156

BRIDGE- 5-1M - Bridge

2901544

https://www.phoenixcontact.com/us/products/2901544





BRIDGE- 6-1M - Bridge

2901649

https://www.phoenixcontact.com/us/products/2901649

3-phase loop bridge for 6 CONTACTRON modules, with screw connection and 22.5 mm housing width, connecting cable: 1 m $\,$





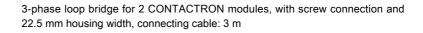
2905156

https://www.phoenixcontact.com/us/products/2905156

BRIDGE- 2-3M - Bridge

2901543

https://www.phoenixcontact.com/us/products/2901543





BRIDGE- 3-3M - Bridge

2901656

https://www.phoenixcontact.com/us/products/2901656

3-phase loop bridge for 3 CONTACTRON modules, with screw connection and 22.5 mm housing width, connecting cable: 3 m $\,$





2905156

https://www.phoenixcontact.com/us/products/2905156

BRIDGE- 4-3M - Bridge

2901659

https://www.phoenixcontact.com/us/products/2901659





BRIDGE- 5-3M - Bridge

2901545

https://www.phoenixcontact.com/us/products/2901545

3-phase loop bridge for 5 CONTACTRON modules, with screw connection and 22.5 mm housing width, connecting cable: 3 m $\,$





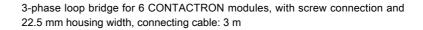
2905156

https://www.phoenixcontact.com/us/products/2905156

BRIDGE- 6-3M - Bridge

2901697

https://www.phoenixcontact.com/us/products/2901697





BRIDGE- 7-3M - Bridge

2901698

https://www.phoenixcontact.com/us/products/2901698

3-phase loop bridge for 7 CONTACTRON modules, with screw connection and 22.5 mm housing width, connecting cable: 3 m





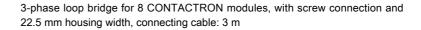
2905156

https://www.phoenixcontact.com/us/products/2905156

BRIDGE- 8-3M - Bridge

2901700

https://www.phoenixcontact.com/us/products/2901700





BRIDGE- 9-3M - Bridge

2901701

https://www.phoenixcontact.com/us/products/2901701

3-phase loop bridge for 9 CONTACTRON modules, with screw connection and 22.5 mm housing width, connecting cable: 3 m $\,$





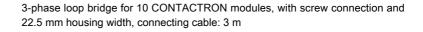
2905156

https://www.phoenixcontact.com/us/products/2905156

BRIDGE-10-3M - Bridge

2901702

https://www.phoenixcontact.com/us/products/2901702





BRIDGE- 2- 2M/0,3M - Bridge

2909897

https://www.phoenixcontact.com/us/products/2909897



3-phase loop bridge for 2 CONTACTRON modules, with screw connection and 22.5 mm housing width, cable length between the modules: 0.3 m, connecting cable: 2 m $\,$



2905156

https://www.phoenixcontact.com/us/products/2905156

BRIDGE- 3- 2M/0,3M - Bridge

2909898

https://www.phoenixcontact.com/us/products/2909898



3-phase loop bridge for 3 CONTACTRON modules, with screw connection and 22.5 mm housing width, cable length between the modules: 0.3 m, connecting cable: 2 m

BRIDGE- 4- 2M/0,3M - Bridge

2909899

https://www.phoenixcontact.com/us/products/2909899



3-phase loop bridge for 4 CONTACTRON modules, with screw connection and 22.5 mm housing width, cable length between the modules: 0.3 m, connecting cable: 2 m $\,$



2905156

https://www.phoenixcontact.com/us/products/2905156

US-EMLP (15X5) - Plastic label

0828790

https://www.phoenixcontact.com/us/products/0828790



Plastic label, Card, white, unlabeled, can be labeled with: BLUEMARK ID COLOR, BLUEMARK ID, THERMOMARK PRIME, THERMOMARK CARD 2.0, THERMOMARK CARD, mounting type: adhesive, lettering field size: 15 x 5 mm, Number of individual labels: 189

UC-EMLP (15X5) - Plastic label

0819301

https://www.phoenixcontact.com/us/products/0819301



Plastic label, Sheet, white, unlabeled, can be labeled with: BLUEMARK ID COLOR, BLUEMARK ID, BLUEMARK CLED, PLOTMARK, CMS-P1-PLOTTER, mounting type: adhesive, lettering field size: 15 x 5 mm, Number of individual labels: 10



2905156

https://www.phoenixcontact.com/us/products/2905156

ME 22,5 TBUS 1,5/5-ST-3,81 GY - DIN rail bus connectors

2201937

https://www.phoenixcontact.com/us/products/2201937



DIN rail connector, color: gray, nominal current: 8 A (parallel contacts), rated voltage (III/2): 125 V, number of positions: 5, product range: TBUS5-22,5.., pitch: 3.81 mm, mounting: DIN rail mounting, locking: without, mounting: without, type of packaging: packed in cardboard, Item with gold-plated contacts, bus connectors for connecting with electronics housings, 5 parallel contacts

EM-D-8/4-24DC-IFS - Extension module

2904473

https://www.phoenixcontact.com/us/products/2904473



For more complex applications with Interface system devices (IFS), the extension module offers digital inputs and outputs for processing additional signals in the field. Easy connection to IFS gateway via the DIN rail connector as the slave.



2905156

https://www.phoenixcontact.com/us/products/2905156

QUINT4-SYS-PS/1AC/24DC/2.5/SC - Power supply unit

2904614

https://www.phoenixcontact.com/us/products/2904614



Primary-switched power supply, QUINT POWER, screw connection, DIN rail mounting, supply of devices possible via the TBUS DIN rail connector, protective coating, input: single-phase, output: 24 V DC/2.5 A

ME 22,5 TBUS ADAPTER KMGY - DIN rail bus connectors

2201756

https://www.phoenixcontact.com/us/products/2201756

DIN rail bus adapter for ME and ME-MAX, design width: 22.5 mm, 5 parallel positions, color: light gray (similar to RAL 7035)



Phoenix Contact 2024 © - all rights reserved https://www.phoenixcontact.com

Phoenix Contact USA 586 Fulling Mill Road Middletown, PA 17057, United States (+717) 944-1300 info@phoenixcon.com