

### Crown Clip Senior

TE Internal #: 1643903-1

Bus Bar-to-Bus Bar, 2 Position, Bus Bar, Thermoplastic, Black, Mating Alignment, Screw Mount, Box & Carton, Crown Clip Senior,

**Busbar Connectors** 

View on TE.com >

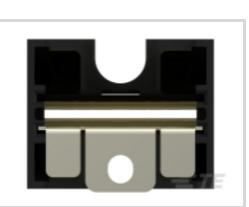



Connectors > Power Connectors > Busbar Connectors











Connector System: Bus Bar-to-Bus Bar

Number of Positions: 2

Connector & Contact Terminates To: Bus Bar Mating Conductor Thickness: 3.18 mm [.125 in]

Contact Mating Area Plating Material Thickness

Contact Shape & Form

Housing Material: Thermoplastic

#### **Features**

#### **Product Type Features**

Connector & Housing Type	Receptacle
Connector System	Bus Bar-to-Bus Bar
Connector & Contact Terminates To	Bus Bar
Configuration Features	
Number of Positions	2
Mating & Unmating Configuration	Hot Pluggable
Electrical Characteristics	
Operating Voltage	600 VAC
Body Features	
Bus Bar Contact Plating Material	Gold
Contact Features	

.76 μm[30 μin]

Multiple Contact Point



Contact Underplating Material	Nickel
Contact Base Material	Copper Alloy
Contact Current Rating (Max)	300 A
Contact Length	36.25 mm[1.427 in]
Bus Bar Contact Style	Socket
Mechanical Attachment	
Mating Alignment Type	Blindmate
Mating Alignment	With
Bus Bar Connector Mounting Retention	With
Bus Bar Mount Retention Type	Screw Mount
Bus Bar Mount Orientation	Vertical
Connector Mounting Type	Bus Bar Mount
Housing Features	
Housing Material	Thermoplastic
Housing Color	Black
Dimensions	
Connector Height	31.75 mm[1.25 in]
Product Width	25.4 mm[1 in]
Product Length	36.45 mm[1.435 in]
Usage Conditions	
Operating Temperature Range	-55 – 105 °C[-67 – 221 °F]
Operation/Application	
Circuit Application	Power & Signal
Industry Standards	
Compatible With Agency/Standards Products	CSA, UL
Compatible With Approved Standards Products	CSA/C22.2 No. 182.3-M1987
Packaging Features	
Packaging Method	Box & Carton
Other	
Mating Conductor Thickness	3.18 mm[.125 in]

# **Product Compliance**



#### For compliance documentation, visit the product page on TE.com>

EU RoHS Directive 2011/65/EU	Compliant
EU ELV Directive 2000/53/EC	Compliant
China RoHS 2 Directive MIIT Order No 32, 2016	No Restricted Materials Above Threshold
EU REACH Regulation (EC) No. 1907/2006	Current ECHA Candidate List: JUNE 2024 (241) Candidate List Declared Against: JUNE 2024 (241) Does not contain REACH SVHC
Halogen Content	Not Low Halogen - contains Br or Cl > 900 ppm.
Solder Process Capability	Wave solder capable to 265°C

#### Product Compliance Disclaimer

This information is provided based on reasonable inquiry of our suppliers and represents our current actual knowledge based on the information they provided. This information is subject to change. The part numbers that TE has identified as EU RoHS compliant have a maximum concentration of 0.1% by weight in homogenous materials for lead, hexavalent chromium, mercury, PBB, PBDE, DBP, BBP, DEHP, DIBP, and 0.01% for cadmium, or qualify for an exemption to these limits as defined in the Annexes of Directive 2011/65/EU (RoHS2). Finished electrical and electronic equipment products will be CE marked as required by Directive 2011/65/EU. Components may not be CE marked. Additionally, the part numbers that TE has identified as EU ELV compliant have a maximum concentration of 0.1% by weight in homogenous materials for lead, hexavalent chromium, and mercury, and 0.01% for cadmium, or qualify for an exemption to these limits as defined in the Annexes of Directive 2000/53/EC (ELV). Regarding the REACH Regulation, the information TE provides on SVHC in articles for this part number is based on the latest European Chemicals Agency (ECHA) 'Guidance on requirements for substances in articles' posted at this URL: https://echa.europa.eu/guidance-documents/guidance-on-reach

## Compatible Parts





# Also in the Series | Crown Clip Senior






# Customers Also Bought





















## **Documents**

### **Product Drawings**

CROWN CLIP Senior II 538-0068-00100

English

## **CAD Files**

3D PDF

3D

**Customer View Model** 

ENG\_CVM\_CVM\_1643903-1\_C1.2d\_dxf.zip



English

**Customer View Model** 

ENG\_CVM\_CVM\_1643903-1\_C1.3d\_igs.zip

English

**Customer View Model** 

ENG\_CVM\_CVM\_1643903-1\_C1.3d\_stp.zip

English

By downloading the CAD file I accept and agree to the **Terms and Conditions** of use.

Datasheets & Catalog Pages

POWER\_CONNECTORS\_CATALOG\_SEC05\_BUSBAR

English

**Busbar Power Brochure** 

English

**Product Specifications** 

**Application Specification** 

English

**Agency Approvals** 

**UL Report** 

English