Shock-Safe Fuseholder, 5 x 20 mm, Slotted Cap, 4 W / 16 A, IP 40 / IP 67



250 VAC \cdot 4 W/16 A (VDE) \cdot 600 VAC/DC \cdot 30 A (UL/CSA)

Description

- Screw type fuse carrier

Unique Selling Proposition

- Fuseholder with high rated power acceptance

- Panel thikness up to 10mm

Technical Data

Shock-Safe Category	PC2
Fuse-Link	5 x 20 mm
Mounting	Panel mount, Front Side
Attachment	Fixing Nut
Terminal	Solder or Quick-Connect 6.3 x 0.8 mm
Rated Voltage	250 VAC (VDE), 600 VAC/DC (UL/CSA)
Rated current	16A (VDE), 30A (UL/CSA)
Rated Power Acceptance IEC	4W / 16A @ Ta 23°C
	Admissible power acceptance at higher
	ambient temperature see derating cur-
	ves
Degree of Protection	IP 40 / IP 67
Protection Class	Suitable for appliances with protection
Protection Class	Suitable for appliances with protection class I acc. to IEC 61140
Protection Class Admissible Ambient Air Temp.	
	class I acc. to IEC 61140
Admissible Ambient Air Temp.	class I acc. to IEC 61140 -40 °C to 85 °C
Admissible Ambient Air Temp. Climatic Category	class I acc. to IEC 61140 -40 °C to 85 °C 40/085/21 acc. to IEC 60068-1
Admissible Ambient Air Temp. Climatic Category Material: Socket	class I acc. to IEC 61140 -40 °C to 85 °C 40/085/21 acc. to IEC 60068-1 Thermoset, black, UL 94V-0
Admissible Ambient Air Temp. Climatic Category Material: Socket Material: Terminals	class I acc. to IEC 61140 -40 °C to 85 °C 40/085/21 acc. to IEC 60068-1 Thermoset, black, UL 94V-0 Tin-Plated Copper
Admissible Ambient Air Temp. Climatic Category Material: Socket Material: Terminals Unit Weight	class I acc. to IEC 61140 -40 °C to 85 °C 40/085/21 acc. to IEC 60068-1 Thermoset, black, UL 94V-0 Tin-Plated Copper 30 g
Admissible Ambient Air Temp. Climatic Category Material: Socket Material: Terminals Unit Weight Storage Conditions	class I acc. to IEC 61140 -40°C to 85°C 40/085/21 acc. to IEC 60068-1 Thermoset, black, UL 94V-0 Tin-Plated Copper 30 g 0°C to 60°C, max. 70% r.h.

See below:		
Approval	s and	Compliances

Weblinks

pdf data sheet, html datasheet, General Product Information, Packaging details, Distributor-Stock-Check, Accessories, Detailed request for product, Microsite

Soldering Methods	Iron
	Soldering Profile
Solderability	350 °C / 2 sec acc. to IEC 60068-2-20,
	Test Ta, method 2
Resistance to Soldering Heat	350 °C / 10 sec acc. to IEC 60068-2-20
	Test Tb, method 2
Contact Resistance	\leq 10 m Ω at 100 mA acc. to IEC
	60127-6
Dielectric Strength	> 3 kV
	> 4 kV between life parts
	(50Hz: 1 min)
Impulse Withstand Voltage	> 4 kV between life parts
	> 6 kV between life parts
Insulation Resistance	$> 10 M\Omega$ between life parts
	$> 100 \text{M}\Omega$ between life parts
	(500 VDC: 1 min)
Overvoltage Category	III acc. to IEC 60664-1
Pollution Degree	3 acc. to IEC 60664-1
Admissible Torque on Fixing	max 1.2Nm
Nut	
Panel Thickness	max 10mm

Approvals and Compliances

Detailed information on product approvals, code requirements, usage instructions and detailed test conditions can be looked up in Details about Approvals

SCHURTER products are designed for use in industrial environments. They have approvals from independent testing bodies according to national and international standards. Products with specific characteristics and requirements such as required in the automotive sector according to IATF 16949, medical technology according to ISO 13485 or in the aerospace industry can be offered exclusively with customer-specific, individual agreements by SCHURTER.

Approvals

The approval mark is used by the testing authorities to certify compliance with the safety requirements placed on electronic products. Approval Reference Type: FIZ

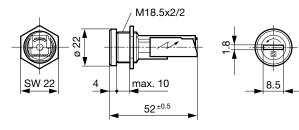
Approval Logo	Certificates	Certification Body	Description
VDE	VDE Approvals	VDE	VDE Certificate Number: 127212
c PL [®] us	UL Approvals	UL	UL File Number: E39328

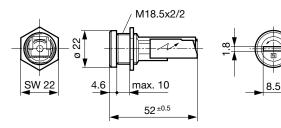
Product standards	s that are referenced			
Organization	Design	Standard	Description	
IEC	Designed according to	IEC 60127-6	Miniature fuses. Part 6. Fuse-holders for miniature fuse-links	
ال ا	Designed according to	UL 4248-1	Fuseholder general requirements	
CSA Designed according to		CSA C22.2 no. 4248.1	Fuseholder general requirements	
Application sta	ndards			
Application standa	ards where the product can be used			
Organization	Design	Standard	Description	
IEC.	Designed for applications acc.	IEC/UL 60950	IEC 60950-1 includes the basic requirements for the safety of information technology equipment.	
IEC	Designed for applications acc.	IEC 60335-1	Safety of electrical appliances for household and similar purposes. Meets the requirements for appliances in unattended use. This includes the enhanced requirements of glow wire tests acc. to IEC 60695-2-11 or -12 & -13.	
Compliances	olies with following Guide Lines			
Identification		Initiator	Description	
CE	CE declaration of conformity	SCHURTER AG	The CE marking declares that the product complies with the applicable requirements laid down in the harmonisation of Community legislation on its affixing in accordance with EU Regulation 765/2008.	
RoHS	RoHS	SCHURTER AG	Directive RoHS 2011/65/EU, Amendment (EU) 2015/836	
5 0	China RoHS	SCHURTER AG	The law SJ / T 11363-2006 (China RoHS) has been in force since 1 March 2007. It is similar to the EU directive RoHS.	
REACH	REACH	SCHURTER AG	On 1 June 2007, Regulation (EC) No 1907/2006 on the Registration, Evaluation, Authorization and Restriction of Chemicals 1 (abbreviated as "REACH") entered into force.	
00	White paper Glow wire test	SCHURTER AG	Meets the requirements of IEC 60335-1 for appliances in unattended use. This includes the enhanced requirements of glow wire tests acc. to IEC 60695-2-11 or -12 &-13.	

Dimension [mm]

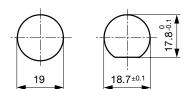
Variants 0031.2203, 0031.2207

52 mm



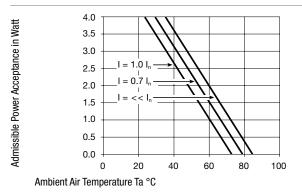


Variants 0031.2201 und 0031.2205



Mounting holes

Derating Curves



All Variants

Holder	Сар	Terminal	Degree of Pro- tection	Order Number
•	slotted	Solder	IP67	0031.2201
•	slotted	Quick-Connect 6.3 x 0.8 mm	IP67	0031.2205
•	slotted	Solder	IP40	0031.2203
•	slotted	Quick-Connect 6.3 x 0.8 mm	IP40	0031.2207

Most Popular.

Availability for all products can be searched real-time:https://www.schurter.com/en/Stock-Check/Stock-Check-SCHURTER

Packaging Unit Bulk (25 pcs.)

Accessories

Description



Nut for fuse holder Mounting accessories for fuse holder



Cover FIZ, FUL Insulation Cover for FIZ, FUL, FUS

The specifications, descriptions and illustrations indicated in this document are based on current information. All content is subject to modifications and amendments. Information furnished is believed to be accurate and reliable. However, users should independently evaluate the suitability and test each product selected for their own applications.

Mouser Electronics

Authorized Distributor

Click to View Pricing, Inventory, Delivery & Lifecycle Information:

Schurter:

 $0031.2201 \quad 0031.2203 \quad 0031.2205 \quad 0031.2207 \quad 0031.2221 \quad 0031.2220$