

# **RUGGEDIZED CONNECTORS AND SWITCHES**



# **TABLE OF CONTENTS:**

### 3. About Amphenol NEXUS Technologies

4. Technologies Overview

### 6. Telephone Plugs and Jacks

- 7. Ruggedized Telephone Plugs
- 8. Ruggedized Telephone Jacks
- 9. Ruggedized Jack/Switch Combinations
- 10. Wiring Sequence and Mating Chart

### 11. M55116 Audio & M55116 Type Audio Connectors

- 12. Military & Commercial Connectors
- 14. How to Order
- 15. PCB Receptacles
- 16. Mating Chart
- 17. M55116 Type Right-angle Plug Connectors
- 18. Plug Size Comparison
- 19. TAC Connectors
- 20. Size Comparison

### 21. Watertight Breakaway Connectors

- 22. Part Numbers
- 24. Cable Harness Information and Mating Chart

### 25. Microphone Plugs and Jacks

- 25. Plug Part Numbers
- 26. Jack Part Numbers

### 27. MIL-C-8805/3 Push Button Switches

- 27. Hyrdo-Switch
- 28. How to Order
- 29. Contact Arrangements and Button Types
- 30. Conversion Table and Adapter Type

### 31. Problem Solver



# Since 1961, Amphenol NEXUS Technologies connectors have become the standard in military and commercial communication headset markets. Today, Amphenol NEXUS Technologies connectors are typically specified in OEM headset applications where "breakaway-style" audio connectors are required. Amphenol NEXUS Technologies switches have a very strong, 'tactile-feedback' feature that makes them ideal for applications that require a positive means of knowing that the switch has actuated. In addition, Amphenol NEXUS Technologies switches are designed for applications that require a durable, reliable and cost effective switching means. Other applications of Amphenol NEXUS Technologies connectors and pushbutton switches are in Auto Racing, Powerboat Racing, Telecommunications, Simulation Controls, Medical Products, Farm Equipment, and Commercial Aviation Electronics.

Amphenol NEXUS Technologies currently operates out of a 16,000 sq ft. facility, which is located in Stamford, CT. Amphenol NEXUS Technologies currently has over 60 employees, many of whom have been with Amphenol NEXUS Technologies for over 20 years. Amphenol NEXUS Technologies facilities and equipment include: thermoset and thermoplastic molding machines, stamping presses, numerous assembly fixtures, CNC Tool Room, Heat Treating equipment, Special Plating equipment, Testing Lab, Clean Room for switch assembly, CAD (Computer Aided Design), and other special proprietary processes that are designed to manufacture dependable quality products.

Amphenol NEXUS Technologies' Quality Assurance System meets or exceeds the requirements of MIL-I-45208, MIL-Q-9858, MIL-STD-45662, and the sampling requirements of MIL-STD-105. We also use SPC to selectively monitor critical processes, which helps ensure process capability. We are currently on the U.S. Government's QPL (Qualified Products List) for the following military specifications: MIL-DTL-9177, MIL-DTL-55116, and MIL-S-8805/3. All at Amphenol NEXUS Technologies, look forward to serving you with products that meet your satisfaction. Please contact us today to discuss your requirements.

### **OUR FACILITY:**

- CNC Machining
- Thermoset and Thermoplastic Molding Machines
- Stamping Presses
- Numerous Assembly Fixtures

### **MARKETS SERVED:**

- Military Radio Systems
- Military Ground Vehicles
- Missiles and Ordnance
- Commercial and Military Aerospace
- Telecommunications

- Heat Treating Equipment
- CAD (Computer Aided Design)
- Tool Room, Test Lab, Clean Room
- Specialty Proprietary Processes
- Medical Products
- Naval
- Simulation Controls
- Auto and Powerboat Racing



### SCOPE:

We specialize in designing and manufacturing high quality audiostyle connectors, electro-mechanical devices, low voltage connectors, push button switches, and more.

# **PRODUCTS:**

### LEGACY:

We have over 50 years of solving unique customer needs quickly. Most of our product lines were born out of rapidly designing the right solution for a customer issue.

### LOOKING AHEAD:

As part of the Amphenol Military and Aerospace group, we can collaborate to provide unmatched product and technological solutions for any system need.



### TELEPHONE PLUGS AND JACKS

4, 5, 6 and 8-conductor plugs, jacks, and panel-mount jacks, Jack-switch combinations are available.



### M55116-TYPE CONNECTORS

Mil-spec qualified for all shell styles and cable sizes. Many custom shielded designs, including right angle plugs and miniaturized TAC Series, which is less than half the size of standard M55116.



### MICROPHONE PLUGS AND JACKS 2 and 3-pin with custom overmolded designs.



### **PUSH BUTTON SWITCHES**

MIL-C-8805 qualified. 50,000 mechanical cycles. Momentary snap or push-pull versions. Many variations available with mounting types, button styles, colors, and watertight.



### 7 AND 10-CONDUCTOR WATERPROOF BREAKAWAY CONNECTORS

Overmolded or wire-strain relief available. Solder or insulation piercing contacts for tool-less assembly. Miniature versions 50% smaller than the standards.



### OTHER CUSTOM DESIGNS

Specialized Missile Launch connectors, Downhole Rotatable Connectors for drilling operations, and many others.

# **TECHNOLOGIES :**



### DECREASED CONNECTOR SIZE

Plug and receptacle diameter at .500 inches for our miniaturized lines, 40% smaller than D38999 size 9 plug connector.





### HARSH ENVIRONMENT

Waterproof, both mated and unmated, in 6 feet of water. Temperature range: -55C to +85C. Up to 5,000 mating cycles for most connectors. Also dust/ debris proof.



(Bayonet)



(Breakaway)

### Amphenol sister divisions.

Shielded and grounded versions of

level builds, such as filter connectors.

cable assemblies, and flex assemblies also available when collaborating with

most connectors available. Higher

SPECIAL FEATURES

### VARIOUS MATING STYLES

Bayonet coupling; Blind-Mate connectors; Quick-Disconnect/ Breakaway Connectors, using <15lbs mating/unmating force without a lanyard.



### **MULTIPLE CONTACT OPTIONS**

Molded-in wiping action or spring-loaded contacts come with multiple termination options: solder, crimp, insulation piercing for tool-less assembly, PCB tails.

# **MARKETS SERVED :**

Amphenol NEXUS Technologies proudly serves the following markets:

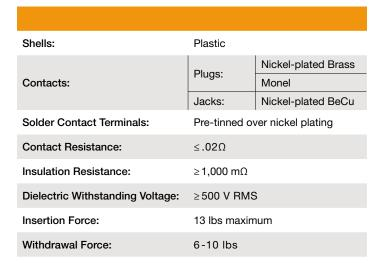
C4 Systems Soldier Systems Military Vehicles Commercial Aerospace Missiles/ Ordnance Naval Commercial/ Industrial Telecommunications Simulation Controls Medical Products Auto/Powerboat Racing Many Others

# **FACILITY FACTS:**

- Part of the Amphenol Family since July 2008
- Operates out of a 16,000 square foot facility
- Over 50 employees with more than 20 years of experience







Amphenol NEXUS Technologies has been a long-time manufacturer and qualified military supplier of airborne audio connectors, see MIL-DTL-9177. Our special ruggedized design has been the industry standard on military and commercial helmets and headsets for many years.

In addition to the military qualified parts, we offer a number of connector options for different mounting styles, switch functions, and soldier attachments. Electrical, mechanical, and environmental features of these connectors include:

- Environment Resisting
- RFI/EMI Protection
- Low-level Circuit Capabilities
- High Cross-talk Resistance

This connector design isn't just limited to communications systems. Other markets are exploring the benefits of the quick-disconnect, rotatable connector design for harsh environments including drilling systems and other commercial/industrial applications.

# **RUGGEDIZED TELEPHONE PLUGS:**



### TP-120

Conductors: 4 Conductor Type: Nickel-Plated Brass Description: 1-Piece contacts molded into a plastic body.



# TP-120-5

Conductors: 4 Conductor Type: Nickel-Plated Brass Description: No plastic housing and strain relief clip; for custom molding directly to cable



### TP-120-7

Conductors: 4 Conductor Type: Nickel-Plated Brass Description: No plastic housing; for custom molding directly to cable



### TP-101

Mil-Spec Designation: U-174/U M9177/2-1 Conductors: 4 Conductor Type: Monel Description: 1-Piece contacts molded into a plastic body.



### TP-102

Mil-Spec Designation: U-93A/U M9177/1-1 Conductors: 4 Conductor Type: Nickel-Plated Brass Description: 1-piece contacts molded into a plastic body; accommodates larger cable diameter



Mil-Spec Designation: U-384/U M642/14-01 Conductors: 5 Conductor Type: Monel Description: 1-Piece contacts molded into a red plastic body.



Conductors: 6 Conductor Type: Nickel-Plated Brass and BeCu Description: 6-Conductor Biaxial Shielded Plug



TP-108

Conductors: 8 Conductor Type: Nickel-Plated Brass and BeCu Description: 8-Conductor Biaxial Shielded Plug



TPSJ-101

Conductors: 4 Conductor Type: Monel and Nickel-Plated BeCu

**Description:** Telephone Plug with DPDT slide switch and MJ-101 jack section

# **RUGGEDIZED TELEPHONE JACKS:**



TJ-120

Conductors: 4 Conductor Type: Nickel-Plated BeCu Description: Flange Rear-Mounted Jack



Conductors: 5 Conductor Type: Nickel-Plated BeCu Description: Flange Rear-Mounted Jack; with an extra contact added in a normally open circuit with the #1 contact. Insertion of a 4-conductor plug closes the #1-5 contact circuit.



Conductors: 5 Conductor Type: Nickel-Plated BeCu Description: Flange Rear-Mounted Jack; with an extra contact added in a normally closed circuit with the #1 contact. Insertion of a 4-conductor plug closes the #1-5 contact circuit.



TJT-120

Conductors: 4 Conductor Type: Nickel-Plated BeCu Description: Threaded Front-Mounted Jack



TJGT-120

Conductors: 5 Conductor Type: Nickel-Plated BeCu Description: Threaded Front-Mounted Jack; with an extra contact added in a normally open circuit with the #1 contact. Insertion of a 4-conductor plug closes the #1-5 contact circuit.



TJ-101

Conductors: 4 Conductor Type: Nickel-Plated BeCu Description: In-Line Jack; Contacts molded into a plastic body



Mil-Spec Designation: U-92A/U M9177/3-1 Conductors: 4 Conductor Type: Nickel-Plated BeCu Description: In-Line Jack; Contacts molded into a plastic body; accommodates larger cable diameter



Mil-Spec Designation: U-385/U M641/22-01 Conductors: 5 Conductor Type: Nickel-Plated BeCu Description: In-Line Jack; contacts molded into a red plastic body



TJ-106

Conductors: 6 Conductor Type: Nickel-Plated Brass and BeCu Description: In-Line 6-Conductor Biaxial Shielded Jack



Conductors: 8 Conductor Type: Nickel-Plated Brass

and BeCu **Description:** In-Line 8-Conductor Biaxial Shielded Jack

NEXUS Part Number		Number of Conductors	Conductor Type	Description
TJT-102*	M9177/4-1	4	Nickel-Plated BeCu	Front Panel-Mounted version of TJ-102
TJT-105*		5	Nickel-Plated BeCu	Threaded Front-Mounted Jack; with red plastic body
TJT-125*		5	Nickel-Plated BeCu	Threaded Front-Mounted Jack; threaded mounting is contact #5
TJ-106PM*		6	Nickel-Plated Brass and BeCu	Panel Mount 6-Conductor Biaxial Shielded Jack
TJ-108PM*		8	Nickel-Plated Brass and BeCu	Panel Mount 8-Conductor Biaxial Shielded Jack

\*Image not shown

# **RUGGEDIZED JACK/SWITCH COMBINATIONS:**



### TJS-102

Mil-Spec Designation: U-94/U M9177/5-2 Conductors: 4 Conductor Type: Nickel-Plated BeCu Description: Combines a TJ-102 type jack with a momentary contact push-button switch and clothing clip



## TJS-105

Conductors: 5 Conductor Type: Nickel-Plated BeCu Description: Combines a TJ-105 type jack with a momentary contact push-button switch and clothing clip



### TJS-106

Conductors: 6 Conductor Type: Nickel-Plated Brass and BeCu Description: Telephone Jack Switch, Biaxial Shielded, 6 Conductors



### TJSS-106

Conductors: 6 Conductor Type: Nickel-Plated Brass and BeCu Description: Telephone Jack, 2 Switches, Biaxial Shileded, 6



### TJS-108

Conductors: 8 Conductor Type: Nickel-Plated Brass and BeCu Description: Telephone Jack Switch, Biaxial Shielded, 8 Conductors



TJSS-108

Conductors: 8 Conductor Type: Nickel-Plated Brass and BeCu Description: Telephone Jack, 2 switches, Biaxial Shielded, 8 Conductors

# **TELEPHONE PLUGS & JACKS - WIRING SEQUENCE:**

Monaural Headsets	Contact #1	Microphone, High		
	Contact #2	Earphones, High		
	Contact #3	Microphone, Low		
	Contact #4	Earphones, Low		
	Contact #1	Microphone, High		
	Contact #2	Left Earphone		
Binaural Headsets	Contact #3	Microphone, Low		
	Contact #4	Right Earphone		
	Contact #5	Earphones, Low		

# **TELEPHONE PLUGS & JACKS - MATING CHART:**

						PLUGS				
	MATES WITH	TP-120	TP-120-5	TP-120-7	TP-101	TP-102	TP-105	TP-106	TP-108	TPSJ-101
	TJ-120	Х	Х	Х	Х	Х				Х
	TJG-120	Х	Х	Х	Х	Х				Х
	TJS-120	Х	Х	Х	Х	Х				Х
	TJT-120	Х	Х	Х	Х	Х				Х
	TJGT-120	Х	Х	Х	Х	Х				Х
	TJST-120	Х	Х	Х	Х	Х				Х
	TJ-101	Х	Х	Х	х	Х				Х
)KS	TJ-102	Х	Х	Х	Х	Х				Х
JACKS	TJT-102	Х	Х	Х	х	Х				Х
	TJ-105						Х			
	TJT-105						Х			
	TJT-125						Х			
	TJ-106							Х		
	TJ-106PM							Х		
	TJ-108								Х	
	TJ-108PM								Х	
ŝ	TJS-102	Х	Х	Х	Х	Х				
нŐ	TJS -105						Х			
ITC AT	TJS -106							Х		
SWI 1BIN	TJSS -106							Х		
SWITCH COMBINATIONS	TJS -108								Х	
0	TJSS -106								Х	



# M55116 AUDIO & M55116 TYPE AUDIO CONNECTORS

Shell:Stainless Steel, 303, PassivatedMating:Bayonet CouplingMating Cycles:3,000Temperature:-55°C to +85°CInsert Material:Thermoset PlasticContacts:Gold-plated Brass / Silver-plated BeCu (Springs)Current Rating:0.5 amperesVoltage Rating:60V maxContact Depression:1.25-1.75 lbs per contactContact Resistance:.050 Ω maxInsulation Resistance:500V RMSDielectric Withstanding Voltage; Sea Level:500V RMSWater Immersion:6 feet of water up to 48 hours (mated & unmated)	TECHNICAL SPECIFICATIONS				
Mating Cycles:3,000Temperature:-55°C to +85°CInsert Material:Thermoset PlasticContacts:Gold-plated Brass / Silver-plated BeCu (Springs)Current Rating:0.5 amperesVoltage Rating:60V maxContact Depression:1.25-1.75 lbs per contactContact Resistance:.050 Ω maxInsulation Resistance:1000 megaohms min, except for connectors unmated after immersion test shall not be less than 100 megaohmsDielectric Withstanding Voltage; Sea Level:500V RMSWater Immersion:6 feet of water up to 48 hours	Shell:	Stainless Steel, 303, Passivated			
Temperature:-55°C to +85°CInsert Material:Thermoset PlasticContacts:Gold-plated Brass / Silver-plated BeCu (Springs)Current Rating:0.5 amperesVoltage Rating:60V maxContact Depression:1.25-1.75 lbs per contactContact Resistance:.050 Ω maxInsulation Resistance:1000 megaohms min, except for connectors unmated after immersion test shall not be less than 100 megaohmsDielectric Withstanding Voltage; Sea Level:500V RMSWater Immersion:6 feet of water up to 48 hours	Mating:	Bayonet Coupling			
Insert Material:Thermoset PlasticContacts:Gold-plated Brass / Silver-plated BeCu (Springs)Current Rating:0.5 amperesVoltage Rating:60V maxContact Depression:1.25-1.75 lbs per contactContact Resistance:.050 Ω maxInsulation Resistance:1000 megaohms min, except for connectors unmated after immersion test shall not be less than 100 megaohmsDielectric Withstanding Voltage; Sea Level:500V RMSWater Immersion:6 feet of water up to 48 hours	Mating Cycles:	3,000			
Notified in NationContacts:Gold-plated Brass / Silver-plated BeCu (Springs)Current Rating:0.5 amperesVoltage Rating:60V maxContact Depression:1.25-1.75 lbs per contactContact Resistance:.050 Ω maxInsulation Resistance:1000 megaohms min, except for connectors unmated after immersion test shall not be less than 100 megaohmsDielectric Withstanding Voltage; Sea Level:500V RMSWater Immersion:6 feet of water up to 48 hours	Temperature:	-55°C to +85°C			
Contacts:Silver-plated BeCu (Springs)Current Rating:0.5 amperesVoltage Rating:60V maxContact Depression:1.25-1.75 lbs per contactContact Resistance:.050 Ω maxInsulation Resistance:1000 megaohms min, except for connectors unmated after immersion test shall not be less than 100 megaohmsDielectric Withstanding Voltage; Sea Level:500V RMSWater Immersion:6 feet of water up to 48 hours	Insert Material:	Thermoset Plastic			
Voltage Rating:60V maxContact Depression:1.25-1.75 lbs per contactContact Resistance:.050 Ω maxInsulation Resistance:1000 megaohms min, except for connectors unmated after immersion test shall not be less than 100 megaohmsDielectric Withstanding Voltage; Sea Level:500V RMSWater Immersion:6 feet of water up to 48 hours	Contacts:	•			
Contact Depression:    1.25-1.75 lbs per contact      Contact Resistance:    .050 Ω max      Insulation Resistance:    1000 megaohms min, except for connectors unmated after immersion test shall not be less than 100 megaohms      Dielectric Withstanding Voltage; Sea Level:    500V RMS      Water Immersion:    6 feet of water up to 48 hours	Current Rating:	0.5 amperes			
Contact Resistance:.050 Ω maxInsulation Resistance:1000 megaohms min, except for connectors unmated after immersion test shall not be less than 100 megaohmsDielectric Withstanding Voltage; Sea Level:500V RMSWater Immersion:6 feet of water up to 48 hours	Voltage Rating:	60V max			
Insulation Resistance:1000 megaohms min, except for connectors unmated after immersion test shall not be less than 100 megaohmsDielectric Withstanding Voltage; Sea Level:500V RMSWater Immersion:6 feet of water up to 48 hours	Contact Depression:	1.25-1.75 lbs per contact			
Insulation Resistance:for connectors unmated after immersion test shall not be less than 100 megaohmsDielectric Withstanding Voltage; Sea Level:500V RMSWater Immersion:6 feet of water up to 48 hours	Contact Resistance:	.050 Ω max			
Voltage; Sea Level:    5000 RMS      Water Immersion:    6 feet of water up to 48 hours	Insulation Resistance:	for connectors unmated after immersion test shall not be less			
Water Immersion'	0	500V RMS			
	Water Immersion:	•			

Amphenol NEXUS Technologies manufactures the complete line of qualified MIL-DTL-55116 audio connectors which are used throughout military and commercial radio systems and intercom systems for ground, vehicle, airborne, and naval communications.

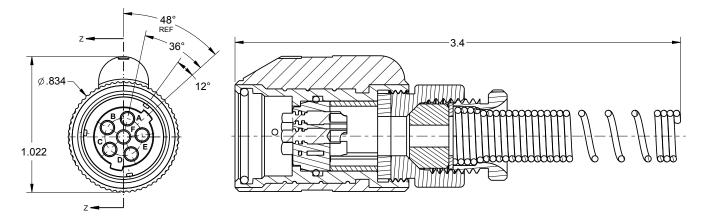
This connector series encompasses waterproof, polarized plugs and receptacles for use in audio frequency circuits at 60 volts maximum potential and 0.5 amperes maximum current. Connectors utilize either crimp sleeve or solder cup contacts. The rigid contacts in the plug connector mate with the pogo-pin, or spring loaded, contacts in the receptacle. In-line plugs and receptacles come with a wire strain relief. Receptacles are also available in panel-mount.

In addition to the standard versions, Amphenol NEXUS Technologies also designs and builds a wide variety of custom M55116-type connectors with options such as: PCB contacts, unique shell geometries, grounded and shielded connectors, and right-angle plug connectors. We also designed a complete miniaturized line of M55116 style connectors, the TAC Series, that meets the same performance requirements as the standard connectors in less than half the size and weight.

# **M55116 MILITARY & COMMERCIAL CONNECTORS:**

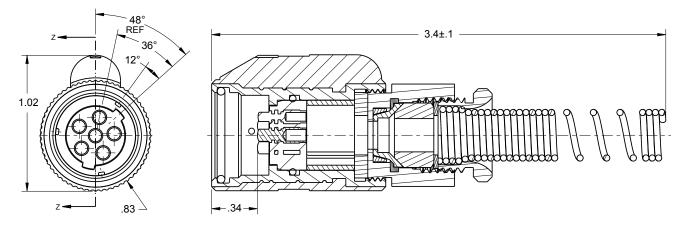
### Standard Plug Drawing :

AP-146 shown below, dimensions refer to all standard plugs in chart on page HOW TO ORDER



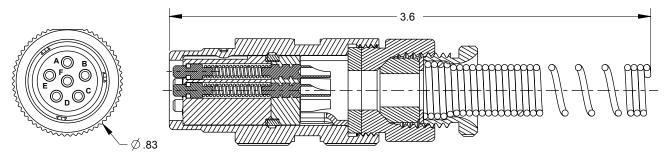
### Shielded Plug Drawing :

AP-136 shown below, dimensions refer to the four shielded plugs in chart on page HOW TO ORDER



In-Line Receptacle Drawing :

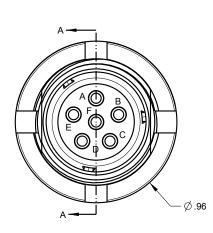
AJ-166 shown below, represents receptacles with wire strain relief in chart on page HOW TO ORDER

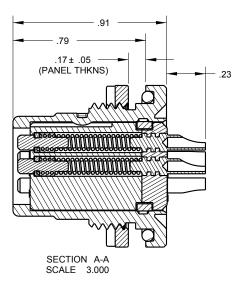


# **M55116 MILITARY & COMMERCIAL CONNECTORS:**

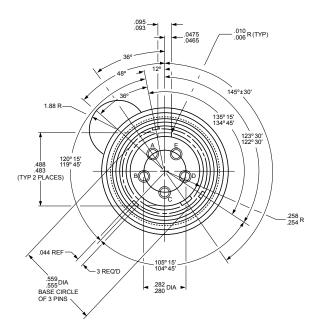
### Panel Mount Receptacle Drawing :

AJ-146 shown below, dimensions are the same for both the 5-pin and 6-pin layout

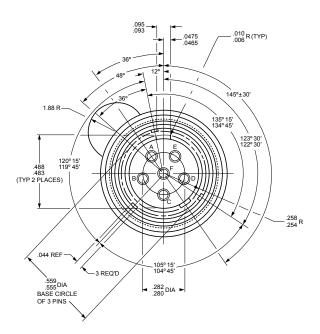




### 5-pin Insert Layout :



6-pin Insert Layout :



# **HOW TO ORDER:**

### Two Step Process Example :

1.	2.		
Connector List	Cable Dimensions for Strain Relief		
AP-125	Х		

### 1. Connector List

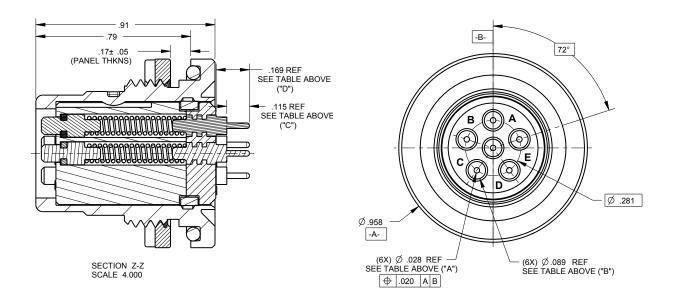
NEXUS Part Number	Mil-Spec Designation	Connector Type	Number of Contacts	Contact Type	Strain Relief
AP-125	M55116/1	Standard Plug	5	Crimp	Wire
AP-126	M55116/2	Standard Plug	6	Crimp	Wire
AP-145	M55116/3	Standard Plug	5	Solder	Wire
AP-146	M55116/4	Standard Plug	6	Solder	Wire
AP-155	M55116/5	Standard Plug	5	Crimp	Molded
AP-156	M55116/6	Standard Plug	6	Crimp	Molded
AP-165	M55116/7	Standard Plug	5	Solder	Molded
AP-166	M55116/8	Standard Plug	6	Solder	Molded
AJ-145	M55116/9	Panel Mout Receptacle	5	Solder Cup Spring	N/A
AJ-146	M55116/10	Panel Mout Receptacle	6	Solder Cup Spring	N/A
AJ-155	M55116/11	In-line Receptacle	5	Crimp Sleeve Spring	Wire
AJ-156	M55116/12	In-line Receptacle	6	Crimp Sleeve Spring	Wire
AJ-165	M55116/13	In-line Receptacle	5	Solder Cup Spring	Wire
AJ-166	M55116/14	In-line Receptacle	6	Solder Cup Spring	Wire
AP-105	U-182B/U	Standard Plug	5	Crimp	Molded
AP-106		Standard Plug	6	Crimp	Molded
AP-115	U-229B/U	Standard Plug	5	Crimp	Wire
AP-116		Standard Plug	6	Crimp	Wire
AP-135		Shielded Plug	5	Crimp	Wire
AP-136		Shielded Plug	6	Crimp	Wire
AP-175		Shielded Plug	5	Solder	Wire
AP-176		Shielded Plug	6	Solder	Wire

### 2. Cable Dimensions for Strain Relief

Dash Number	Mil-Spec Designation
- 0	N/A (for Panel-Mount Receptacles Only
- 1	.165 +/010
-2	.228 +/010
-3	.250 +/010
- 4	.290 +/010
- 5	.325 +/010

# M55116 PCB RECEPTACLES:

	PCB CONTAG	CT OPTIONS	;	
PART #	Ø "A" ± .002	Ø "B"	"C"	"D"
AJ-146RMPC/1	.040	.089	.115	.169
AJ-146RMPC/2	.040	—	—	.437
AJ-146RMPC/3	.028	.089	.188	.590
AJ-146RMPC/4	.028	.089	.125	.194
AJ-146RMPC/5	.028	.089	.218	.257
AJ-146RMPC/6	.040	—	—	.110
AJ-146RMPC/7	.028	.089	.150	.437
AJ-146RMPC/8	.030	—	—	.120
AJ-146RMPC/9	.028	.089	.140	.390
AJ-146RMPC/10	.040	—	—	.744
AJ-146RMPC/11	.030	—	—	.594
AJ-146RMPC/13	.040	_	_	.900



# **M55116 MATING CHART:**

		JACKS					
		M55116/9 AJ-145	M55116/10 AJ-146	M55116/11 AJ-155	M55116/12 AJ-156	M55116/13 AJ-165	M55116/14 AJ-166
	M55116/1 AP-125	х		х		х	
	M55116/2 AP-126		х		х		х
	M55116/3 AP-145	Х		х		х	
	M55116/4 AP-146		Х		х		х
	M55116/5 AP-155	х		х		х	
	M55116/6 AP-156		х		х		х
	M55116/7 AP-165	х		х		х	
S	M55116/8 AP-166		Х		х		х
PLUGS	AP-105	х		Х		Х	
<u>с</u>	AP-106		Х		х		х
	AP-115	х		х		х	
	AP-116		Х		х		х
	AP-135	х		х		Х	
	AP-136		Х		х		х
	AP-175	х		х		Х	
	AP-176		Х		х		х
	AP-186		Х		х		х





# **M55116 TYPE RIGHT-ANGLE PLUG CONNECTORS**

### **AP-RA Series Connectors**

With space at a premium in today's military vehicles and systems, Amphenol NEXUS Technologies has met that demand with its new Right-Angle M55116-Type Plug Connectors.

Amphenol NEXUS Technologies has re-designed our in-line 5-and 6-conductor shielded plugs to have a 90° back-end to redirect the wires for space-saving purposes. Additionally, the cable location can then be indexed 180°.

### FEATURES:

- 90° back-end to redirect the cables which saves almost 2 inches from the standard straight audio plug.
- Connector can be indexed, or clocked, in 13 different locations within a 180° spectrum to accommodate any system configuration.
- Molded-in pin contacts with standard solder cup or crimp-style terminals.
- Contacts provide self-cleaning feature and eliminate issues with pin/socket open contacts.
- Multiple wire strain reliefs accommodates .165 to .325 cable diameters.

### **OPTIONS:**

- 5- or 6- contacts available, either solder or crimp versions.
- Wire strain relief can be supplied for larger/smaller size cable diameters.
- Over-molded versions are available.

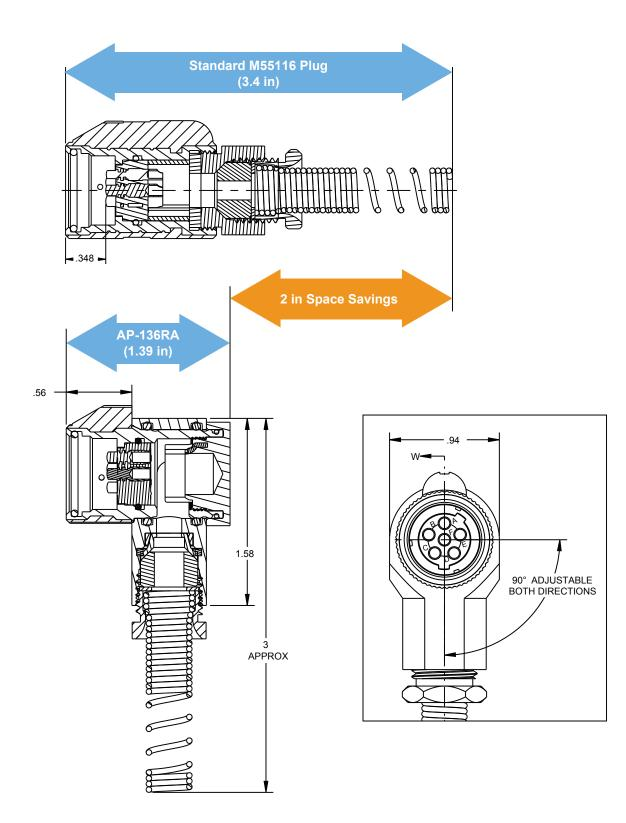
### HOW TO ORDER:

Contact Amphenol NEXUS Technologies for pricing, availability, or other technical questions

1.	2.	3.	4.	5.
Base Part Number	Contact Type	Number of Pins	Right Angle Designation	Other Options
AP-	13	6	RA-	ОМ

2. Cor	ntact Type	3. Nun	Number of Pins		5. Other Options			
	Designates		Designates		De	signate	S	
13	Crimp	5	5 Pins	1	.165 Strain Relief	4	.290 Strain Relief	
17	Solder	6	6 Pins	2	.228 Strain Relief	5	.325 Strain Relief	
				3	.250 Strain Relief	OM	Over-molded version	

# **M55116 TYPE RIGHT-ANGLE PLUG SIZE COMPARISON:**





# **TAC CONNECTORS**

### Miniature M55116-Type Connectors

AVAILABLE PART NUMBERS:				
Part Number	Connector Style			
MAP-56-30	6-Conductor Plug			
MAP-57-30	7-Conductor Plug			
MAP-56-50	6-Conductor Plug (for Overmolding)			
MAP-57-50	7-Conductor Plug (for Overmolding)			
MAJ-16-00	6-Conductor Panel Mount Jack			
MAJ-17-00	7-Conductor Panel Mount Jack			
MAJ-56-30	6-Conductor In-Line Jack			
MAJ-57-30	7-Conductor In-Line Jack			
MAP-60-50	<b>10-Conductor Plug</b> (for Overmolding)			
MAP-60-00	10-Conductor Panel-Mount Plug			
MAJ-60-50	7-Conductor In-Line Jack (for Overmolding)			
MAJ-60-00	10-Conductor Panel-Mount Jack			

New military and commercial applications are demanding a reduction in connector size and weight without a loss of performance. Amphenol NEXUS Technologies has met that demand with its new Miniature M55116-Type TAC Connectors for soldier worn applications, radio systems, and ruggedized communications systems.

TAC Connectors are designed and manufactured to the exacting specifications of MIL-DTL-55116 requirements at half the size of the standard connectors.

Amphenol NEXUS Technologies TAC Connectors are the ideal choice to reduce size and weight and still maintain many of the same performance benefits wherever a M55116 connector is needed on a newly designed system.

### FEATURES:

- Both plug and receptacle are 50% smaller than the standard M55116 connectors. (M55116/4 and M55116/10 as a comparison)
- Standard plugs have rigid contacts; jacks have spring-loaded contacts
- Molded-in spring loaded contacts provide self-cleaning feature and eliminate issues with pin/socket open contacts.
- Standard wire strain relief accommodates .125 and .250 cable diameter.

### **OPTIONS:**

- Shell Styles
- Number of Contacts
  - 6-pin
  - 7-pin
    - 10-pin
- Panel Mount Jack

- Panel-Mount Plug

• In-Line Rear Accessories

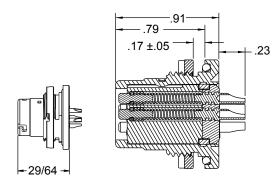
- In-Line Plug

- In-Line Jack

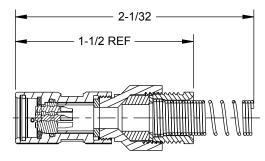
- Wire Strain Relief
- Over-Molded
- Contact Types
  Solder (
  - Solder Cup
  - PCB

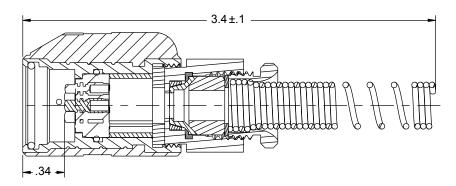
# **TAC CONNECTOR SIZE COMPARISON:**

Standard Plug Size Comparison : MAJ-16-00 shown next to AJ-146

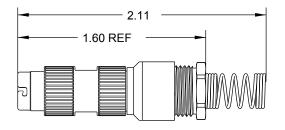


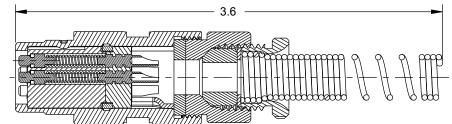
Shielded Plug Size Comparison : MAP-56-30 shown next to AP-136





In-Line Receptacle Size Comparison : MAJ-56-30 shown next to AJ-166







# WATERTIGHT BREAKAWAY CONNECTORS

### AP- and AJ- Series Connectors

TECHNICAL SPECIFICATIONS						
Shell:	Aluminum					
Plating:	Black Anodize (standard); Black Chrome (shielded)					
Insert:	Thermoset Plastic					
Contacts:	Gold-plated Brass (Jacks) / Gold-plated BeCu (Plugs)					
Mating:	Axial push-pull motion					
Engagement Force:	$\leq$ 14 lbs					
Disengagement Force:	8-12 lbs. (Standard) 5-12 lbs. (Miniature)					
Mating Cycles:	5000 (Standard) 3000 (Miniature					
Temperature:	-55°C to +85°C					
Contact Current Capacity:	2 amps maximum					
Contact Resistance:	≤ 150 mV					

Amphenol NEXUS Technologies is the leader in watertight, breakaway connectors designed to meet severe environmental conditions. Our connectors, which are watertight in up to 6 feet of water, have molded-on wiping-action contacts that provide a self-cleaning feature and eliminate issues with pin/socket open contacts.

The 7-Pin and 10-Pin connectors are designed for multiple cable diameters, are available in shielded versions, and can include either solder-type contacts of insulation-piercing contacts, which are field replaceable.

Many of the 7- and 10-pin Connectors also come in a miniature versions that is 50% smaller than the standard connector. All standard connector options are also available in the miniaturized versions.

### **APPLICATIONS:**

- C4I Systems
- Military Vehicles
- Commercial Aircraft
- Telecommunications Equipment
- Missiles and Ordnance
- Medical Equipment
- Commercial / Industrial Equipment

# **WATERPROOF BREAKAWAY CONNECTORS:**



### AP-107

Connector Type: Plug Number of Contacts: 7 Contact Type: Insulation Piercing Rear Accessory: None



Connector Type: Jack Number of Contacts: 7 Contact Type: Insulation Piercing Rear Accessory: None



### AP-107BRS

Connector Type: Plug, Shielded Number of Contacts: 7 Contact Type: Solder Rear Accessory: Wire Strain Relief



### AJ-107BRS

Connector Type: Jack, Shielded Number of Contacts: 7 Contact Type: Solder Rear Accessory: Wire Strain Relief



### AP-107PM

Connector Type: Jack, Front Mount Panel Mount Number of Contacts: 7 Contact Type: Solder Rear Accessory: None



AJ-107PM

Connector Type: Plug, Front Mount Panel Mount Number of Contacts: 7 Contact Type: Solder Rear Accessory: None



### AP-1170M

Connector Type: Plug, Miniature Number of Contacts: 7 Contact Type: Solder Rear Accessory: Overmold



### AJ-1170M

Connector Type: Jack, Miniature Number of Contacts: 7 Contact Type: Solder Rear Accessory: Overmold



### AP-117BR

Connector Type: Plug, Miniature Number of Contacts: 7 Contact Type: Solder Rear Accessory: Wire Strain Relief (.148 max)



### AJ-117BR

Connector Type: Jack, Miniature Number of Contacts: 7 Contact Type: Solder Rear Accessory: Wire Strain Relief (.148 max)



### AJ-117PM

Connector Type: Front Panel-Mount Jack, Miniature Number of Contacts: 7 Contact Type: Solder Rear Accessory: None



### AP-110BRXL

Connector Type: Plug, Miniature Number of Contacts: 10 Contact Type: Solder Rear Accessory: Wire Strain Relief (.250 max)



### AJ-110BRXL

Connector Type: Jack, Miniature Number of Contacts: 10 Contact Type: Solder Rear Accessory: Wire Strain Relief (.250 max)

# WATERPROOF BREAKAWAY CONNECTORS CONTINUED:

NEXUS Part Number	Connector Type	Number of Contacts	Contact Type	Rear Accessory
AP-107BR*	Plug	7	Solder	Wire Strain Relief
AJ-107BR*	Jack	7	Solder	Wire Strain Relief
AP-117BRXL*	Plug, Miniature	7	Solder	Wire Strain Relief (.250 max)
AJ-117BRXL*	Jack, Miniature	7	Solder	Wire Strain Relief (.250 max)
AP-107DR*	Plug	7	Insulation Piercing	Overmold Cap
AJ-107DR*	Jack	7	Insulation Piercing	Overmold Cap
AP-107DRS*	Plug, Shielded	7	Insulation Piercing	Overmold Cap
AJ-107DRS*	Jack, Shielded	7	Insulation Piercing	Overmold Cap
AP-117LR-AL*	Plug, Miniature w/Threaded Locking Ring	7	Solder	Wire Strain Relief (.250 max)
AJ-117LR-AL*	Jack, Miniature w/Threaded Locking Ring	7	Solder	Wire Strain Relief (.250 max)
AP-117PLR*	Plug, Miniature w/Threaded Locking Ring	7	Solder	Overmold
AJ-117PLR*	Jack, Miniature w/Threaded Locking Ring	7	Solder	Overmold
AJ-117PMDC*	Jack, Rear Panel-Mount, Miniature	7	Solder	None
AP-1100M*	Plug, Miniature	10	Solder	Overmold
AJ-1100M*	Jack, Miniature	10	Solder	Overmold
AP-1100MS*	Plug, Miniature, Shielded	10	Solder	Overmold
AJ-1100MS*	Jack, Miniature, Shielded	10	Solder	Overmold

\*Image not shown

# **CABLE HARNESS INFORMATION:**

NEXUS Part Number	Cable I	Holder	Cable Seal	Cable (6 Conductor) with Shield		
NEXOS Fart Number	Part Number	Figure Below	Cable Seal			
AP-107XL AJ-107XL	AP-107-3BXL AJ-107-3GXL	А	AP-107-27	<u>.275</u> D/A		
AP-107XLS AJ-107XLS	AP-107-3BXLS AJ-107-3BXLS	В	AP-107-27	MIL-C-3885		
AP-107 AJ-107	AP-107-3B AJ-107-3G	С	Customer molds strain relief, then uses AP-107-27	.172 D/A .039 D/A		
AP-107A AJ-107A	AP-107-3B AJ-107-3G	С	AP-107-31	MIL-C-55668		

# WATERTIGHT BREAKAWAY CONNECTOR MATING CHART:

		JACKS													
	MATES WITH	AJ- 107	AJ- 107BR	AJ- 107BRS	AJ- 107DR	AJ- 107DRS	AJ- 1100M	AJ- 1100MS	AJ- 117BR	AJ- 117BRXL	AJ- 117LRAL	AJ- 1170M	AJ- 117PRL	AJ- 117PM	AJ- 117PMDC
	AP-107	Х	Х	х	Х	Х									
	AP-107BR	Х	Х	Х	Х	Х									
	AP-107BRS	Х	Х	х	Х	Х									
	AP-107DR	Х	Х	Х	Х	Х									
	AP-107DRS	Х	Х	Х	Х	Х									
С S	AP-1100M						Х	Х							
PLUGS	AP-1100MS						Х	Х							
٩	AP-117BR								Х	Х		Х		Х	Х
	AP-117BRXL								Х	Х				Х	Х
	AP-117LR-AL										Х				
	AP-1170M											х		Х	х
	AP-117PLR												Х		



Amphenol NEXUS Technologies has been a long-time supplier of microphone plugs and jacks to the military and commercial helmet and headset industry. Our reliable products are the standard connector of choice for ruggedized, quality communications systems.

Our microphone plugs and jacks are available with either 2 or 3-pins and a locking mechanism. Other designs include selector switches and connector designs with other standard Amphenol NEXUS products.

# **MICROPHONE PLUGS:**



**MP-101** 

Mil-Spec Designation: U-173/U Conductors: 2 **Conductor Type:** Nickel-Plated BeCu **Description:** 2-pin Microphone Plug; nylon body



Conductors: 3 Conductor Type: Nickel-Plated BeCu (x2) Brass (x1) **Description:** 2-pin Microphone Plug; nylon body



MJ-101

**Mil-Spec Designation:** U-172/U Conductors: 2 Conductor Type: Nickel-Plated BeCu **Description:** 2-conductor Microphone Jack; nylon body



MJ-103

Conductors: 3 Conductor Type: Nickel-Plated BeCu **Description:** 2-conductor Microphone Jack; nylon body with button release



MJ-102

**Mil-Spec Designation:** U-179A/U Conductors: 2 **Conductor Type:** Nickel-Plated BeCu **Description:** 2-conductor Microphone Jack; nylon body with button release

# **MICROPHONE JACKS:**



### MJ-112

Conductors: 2 Conductor Type: Nickel-Plated BeCu Description: 2-conductor Microphone Jack; nylon body with button release



### Mil-Spec Designation: JJ-055 Conductors: 2

Conductor Type: Nickel-Plated BeCu Description: 2-conductor Microphone Jack; glass-filled nylon body



### MJ-132

Mil-Spec Designation: JJ-055 Conductors: 2 Conductor Type: Nickel-Plated BeCu Description: 2-conductor Microphone Jack; glass-filled nylon body, used with smaller diameter cable



### MJ-113

Conductors: 3 Conductor Type: Nickel-Plated BeCu Description: 3-conductor Microphone Jack; nylon body



### MJS-103

Conductors: 3 Conductor Type: Nickel-Plated BeCu Description:

Microphone Jack Switch - functions as a selector switch to choose either a boom microphone or a gas mask microphone by use of the switch lever.



OMJ-101

Conductors: 2 Conductor Type: Nickel-Plated BeCu Description: 2-conductor Microphone Jack; designed for over-molding



# **MIL-C-8805/3 PUSH BUTTON SWITCHES**

TECHNICAL	ODEOIE	ONTIONS
TECHNICAL	. SPEUIF	ICATIONS

TEORINOAE OF EOI 10	Anono
AC Rating:	10 amps at 115 vac (Resistive load) 5 amps at 115 vac (Inductive load) 3 amps at 115 vac (Lamp load)
DC Rating:	10 amps at 28 vdc (Resistive load) 5 amps at 28 vdc (Inductive load) 3 amps at 28 vdc (Lamp load)
Type 7 Contact Arrangement:	Ratings are one half amperage
Mechanical Life:	500,000 cycles
Action:	Momentary snap of push-pull (as specified)
Plunger Travel:	.085 inch (approx.)
Operating Force:	
Ser. 20 & 30	3 to 5 pounds momentary 1/2 to 2 pounds push-pull
Ser. 22 & 32	2 to 3 pounds
Weight	050 pound maximum
Case:	Aluminum alloy. 2001 - T3, anodized in accordance with MIL-A-8625
Plunger:	Glass filled nylon
Body:	Diallyl phthalate in accordance with MIL-M-14
Terminals:	Threaded 2-56 NC-2B
Terminal Hardware:	Solder-type wire terminals, with terminal mounting screws and lockwashers, supplied with each switch.
Mounting:	Basic switch supplied with 1/2-32 UN- 2B nut and internal tooth lockwasher. Switch with mounding adapter C,F,G or H supplied with 5/8-24 UNEF-2B nut and internal tooth lockwasher.
Special:	Additional types of mounting, button styles, colors, and other variations are available on special order.

Amphenol NEXUS Technologies manufactures a wide variety of push-pull and momentary switches for multiple markets and applications. Many of the switches can be incorporated with our connectors for customers have come to rely on our design capabilities and prefer the tactile feel of our quality switches.

In addition to the MIL-S-8805/3, or MS25089, switches, Amphenol NEXUS Technologies makes a number of custom switches to meet a wide variety of design needs.

Our switches are used in many military and commercial applications including:

- Military and Commercial Aircraft
- Avionics
- Ground Vehicles
- Naval Systems
- Ruggedized Communications systems
- Command Systems
- Soldier Systems
- Industrial Applications

### HYDRO-SWITCH:

Amphenol NEXUS Technologies now offers MIL-S-8805/3 type watertight switches that meet IP68 water submersion requirements. This new Hydro-Switch has the same mechanical and electrical properties of our NX300 series switches with the added bonus of being watertight. It can be used as a direct drop-in replacement for designs utilizing current Amphenol NEXUS Technologies' switches. The new Hydro-Switch has the same quality customers expect from an Amphenol NEXUS Technologies product.

# **HOW TO ORDER:**

### Seven Step Process Example :

1.	2.	3.	4.	5.	6.	7.
Base Part Number	Switch Series	Contact Arrangement	Adapter Type	Adapter Color	Button Style	Button Color
NX	30	2	С	R	1	В

### 1. Base Part Number

NX	Standard Switch
NXW	Hydro-Switch **
2. Switch Series	
20	Standard Momentary or push-pull switches
22	Standard switches with 2 lb operating force
30	Dustproof momentary or push-pull switches
32	Dustproof switches with 2 lb operating force

### 3. Contact Arrangements

- 1 SPNO: Single pole, normally open
- 2 SPNC: Single pole, normally closed
- 3 2-CIR: Two circuit
- 4 3-TNO: Three terminal, normally open
- 5 3-TNC: Three terminal, normally closed
- 6 SPDT: Single pole, double thow
- 7 DPST: Double pole, single throw, normally open

### 4. Adapter Type (See page 30)

0	Basic Switch ( no adapter )
А	MIL type A
В	MIL type B
С	MIL type C
E	MIL type E
F	MIL type F
G	MIL type G
н	MIL type H

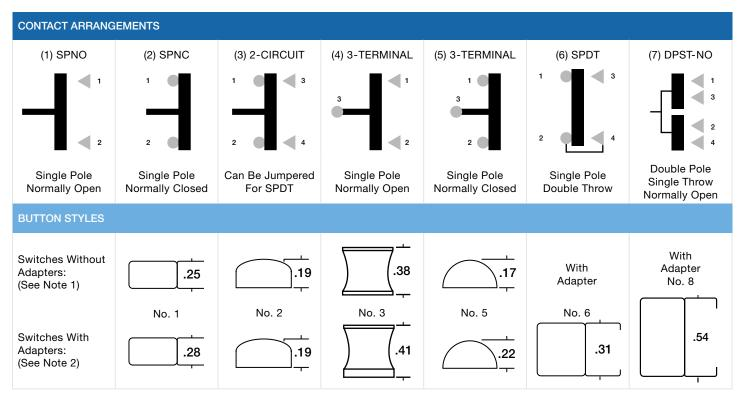
5. Adapte	r Color	6. Button Style		
В	Standard color; black	1		
R	Red	2		
С	Clear metal ( aluminum )	3		
0	Without Adapter	5		
		6		
		8		

### 7. Button Color

В	Standard color; black
R	Red
G	Gray
W	White
Y	Yellow

\*\* Hydro-Switch is only available in 300 Series Switches

# **PUSH BUTTON SWITCH CONTACT ARRANGEMENTS** & BUTTON TYPES:



- 1. SWITCHES WITHOUT ADAPTERS: The button height dimension shown for both Series 300 switches is taken from top of rubber boot to top of button. Button numbers 1, 3 (push-pull), and 5 is for the Series 300 dustproof switches. The only button available for series 200 switches is the number 2. The button height dimension shown is taken from the top of the housing to the top of the button.
- 2. SWITCHES WITH ADAPTERS: The button height dimension shown for both series of switches is taken from top adapter to top of button. Button numbers 1, 3 (push-pull), and 5 is for the Series 300 dustproof switches. Buttons 2, 6, and 8 are for the Series 200 standard switches.

# **CONVERSION TABLE AND ADAPTER TYPE:**

	Mounting	Switch Action	Button Color	Contact 1	Contact 2	Contact 3	Contact 4	Contact 5
А	~		Black	MS25089-1A	MS25089-2A	MS25089-3A	MS25089-4A	MS25089-5A
	$\sim$	Managatan	DIACK	NX301AB1B	NX302AB1B	NX303AB1B	NX304AB1B	NX305AB1B
		Momentary	Deal	MS25089-1AR	MS25089-2AR	MS25089-3AR	MS25089-4AR	MS25089-5AR
			Red	NX301AB1R	NX302AB1R	NX303AB1R	NX304AB1R	NX305AB1R
В	$\sim$		Black	MS25089-1B	MS25089-2B	MS25089-3B	MS25089-4B	MS25089-5B
	~~~~~~~~~~~~~~~~~~~~~~~~~~~~~~~~~~~~~~	Momonton	Diack	NX301BB1B	NX302BB1B	NX303BB1B	NX304BB1B	NX305BB1B
		Momentary	Red	MS25089-1BR	MS25089-2BR	MS25089-3BR	MS25089-4BR	MS25089-5BR
			neu	NX301BB1R	NX302BB1R	NX303BB1R	NX304BB1R	NX305BB1R
С			Black	MS25089-1C	MS25089-2C	MS25089-3C	MS25089-4C	MS25089-5C
	5	Momentary	DIACK	NX301CB1B	NX302CB1B	NX303CB1B	NX304CB1B	NX305CB1B
		Momentary	Red	MS25089-1CR	MS25089-2CR	MS25089-3CR	MS25089-4CR	MS25089-5CR
			Rea	NX301CB1R	NX302CB1R	NX303CB1R	NX304CB1R	NX305CB1R
			Black	MS25089-1C-1	MS25089-2C-1	MS25089-3C-1		
		Duch Dull	ыаск	NX301CB3B	NX302CB3B	NX303CB3B		
		Push-Pull	Deal	MS25089-1CR-1	MS25089-2CR-1	MS25089-3CR-1		
			Red	NX301CB3R	NX302CB3R	NX303CB3R		
E	E m	Momentary	Disch	MS25089-1E	MS25089-2E	MS25089-3E	MS25089-4E	MS25089-5E
			Black	NX301EB1B	NX302EB1B	NX303EB1B	NX304EB1B	NX305EB1B
			<b>.</b>	MS25089-1ER	MS25089-2ER	MS25089-3ER	MS25089-4ER	MS25089-5ER
			Red	NX301EB1R	NX302EB1R	NX303EB1R	NX304EB1R	NX305EB1R
F	-~	Momentary	Black Red	MS25089-1F	MS25089-2F	MS25089-3F	MS25089-4F	MS25089-5F
				NX301FB1B	NX302FB1B	NX303FB1B	NX304FB1B	NX305FB1B
				MS25089-1FR	MS25089-2FR	MS25089-3FR	MS25089-4FR	MS25089-5FR
				NX301FB1R	NX302FB1R	NX303FB1R	NX304FB1R	NX305FB1R
			Disali	MS25089-1F-1	MS25089-2F-1	MS25089-3F-1		
		Duck Dull	Black	NX301FB3B	NX302FB3B	NX303FB3B		
		Push-Pull	Ded	MS25089-1FR-1	MS25089-2FR-1	MS25089-3FR-1		
			Red	NX301FB3R	NX302FB3R	NX303FB3R		
G			Disala	MS25089-1G	MS25089-2G	MS25089-3G	MS25089-4G	MS25089-5G
			Black	NX301GB1B	NX302GB1B	NX303GB1B	NX304GB1B	NX305GB1B
	•	Momentary	Ded	MS25089-1GR	MS25089-2GR	MS25089-3GR	MS25089-4GR	MS25089-5GR
			Red	NX301GB1R	NX302GB1R	NX303GB1R	NX304GB1R	NX305GB1R
			Disch	MS25089-1G-1	MS25089-2G-1	MS25089-3G-1		
	$\sim$		Black	NX301GB3B	NX302GB3B	NX303GB3B		
	v	Push-Pull		MS25089-1GR-1	MS25089-2GR-1	MS25089-3GR-1		
			Red	NX301GB3R	NX302GB3R	NX303GB3R		
Н			<b>D</b> I .	MS25089-1H	MS25089-2H	MS25089-3H	MS25089-4H	MS25089-5H
			Black	NX301HB1B	NX302HB1B	NX303HB1B	NX304HB1B	NX305HB1B
	5.0	Momentary		MS25089-1HR	MS25089-2HR	MS25089-3HR	MS25089-4HR	MS25089-5HR
	$\sim$		Red	NX301HB1R	NX302HB1R	NX303HB1R	NX304HB1R	NX305HB1R
	$\land$			MS25089-1H-1	MS25089-2H-1	MS25089-3H-1		
	$\sim$		Black	NX301HB3B	NX302HB3B	NX303HB3B	1	
	4-	Push-Pull		MS25089-1HR-1	MS25089-2HR-1	MS25089-3HR-1		
			Red	NX301HB3R	NX302HB3R	NX303HB3R		



# **PROBLEM SOLVER**

That's how our customers think of us, as their exclusive Problem Solver. With our prompt response, the Amphenol NEXUS Technologies team can redesign your old product to meet your current custom needs.

### **CUSTOMER SUPPORT TEAM**

Most quotes are turned around the same day allowing you the opportunity to submit your budgets on time.

### **DESIGN CONSULTING TEAM**

With in-house 3-D design capabilities, solutions can be on your desk in 3 days.

### **ENGINEERING TEAM**

Our CNC machining, tooling, stamping, molding, and kitting capabilities support our engineering expertise and allows delivery of prototypes promptly.

### **QUALITY ASSURANCE TEAM**

We make sure that the materials requested meet the product's environmental specifications for reliability and endurance, whether your product utilizes domestic or international compliance. We are available to meet with your staff and bring our consulting capabilities right to your facility. Building on our strength of decades of engineering experience, our team can solve technical problems by designing around your specific needs.

# **AMPHENOL OFFICE LISTINGS:**

### **Amphenol Aerospace Operations**

40-60 Delaware Avenue Sidney, NY 13838 800-678-0141

**Amphenol Commercial Air Division** 

40-60 Delaware Avenue Sidney, NY 13838 1-800-687-0141

### **Amphenol Nexus Technologies**

50 Sunnyside Avenue Stamford, CT 06902 203-327-7300

### **Amphenol PCD**

72 Cherry Hill Drive Beverly, MA 01915 978-624-3400

### **Amphenol SV Microwave**

2400 Centrepark West Drive West Palm Beach, FL 561-840-1800

### Amphenol Times Microwave, Inc.

358 Hall Avenue Wallingford, CT 06492 800-867-2629

### **Amphenol Fiber Systems International**

1300 Central Expressway North, Suite 100 Allen, TX 75013 214-547-2400

### **Amphenol Borisch Technologies** 4511 East Paris AVE

Grand Rapids, MI 49512 616-554-9820

### Amphenol Printed Circuit Board Technology

91 Northeastern Boulevard Nashua, NH 03062 603-324-4500

### **Amphenol Griffith Enterprises**

6000 East Coury Drive Cottonwood, AZ 86326 928-634-3685

### Amphenol Canada

605 Milner Avenue Toronto, ON Canada M1B 5X6 416-291-0647

### **Amphenol Invotec**

Unit 1-3, Hedging Lane Industrial Estate Dosthill, Tamworth, B77 5HH United Kingdom +44 (0) 1827 263250

### **Amphenol Ionix Systems**

Prospect House, Taylor Business Park Risley, Warrington, WA3 6HP United Kingdom +44 (0) 1942 685200

### **Amphenol Limited**

Thanet Way Whitstable, Kent, CT5 3JF United Kingdom +44 (0) 1227 773200

### **Amphenol Socapex**

948 Promenade De L'Arve – BP 29 74311 Thyez France +33 (0) 4 50 89 28 00

### **Amphenol Air LB SAS**

2 Rue Clément Ader, Zac de Wé 08110 Carignan France +33 (0) 03 24 22 78 49

### Amphenol AirLB GmbH

Am Kleinbahnhof 4 D-66740 Saarlouis Germany +49 (0) 68 31/98 10 0

### **Amphenol SEFEE**

Z.I. des Cazes – BP243 12402 Saint-Affrique Cedex France +33 (0) 5 65 98 11 00

### **Amphenol Interconnect India**

105, Bhosari Industrial Area Pune – 411 026 India +91 20 27120363

### Amphenol Japan, Ltd.

471-1, Deba, Ritto-City Shiga, 520 3041 Japan +81 77 553 8501

### **Amphenol Martec Limited**

St. Augustines Business Park Swalecliffe, Whitstable, Kent CT5 2QJ United Kingdom +44 (0) 1227 793 733

### **Amphenol Optimize**

Carretera Internacional Km 6.5 Col. Parque Industrial Nogales, Sonora, México. C.P. 84094 +52 (631) 311-160

### Amphenol Ionix Systems OÜ

Pikk Street 59b Kuressaare 93815 Estonia +372 4521 780

Amphenol Military & Aerospace Operations – European Sales Operations Via Barbaiana 5 20020 Lainate Milano, Italy +39 02 932 541



# HYDRO-SWITCH

### TECHNICAL SPECIFICATIONS

AC Rating:	10 amps at 115 vac (Resistive load) 5 amps at 115 vac (Inductive load) 3 amps at 115 vac (Lamp load)
DC Rating:	10 amps at 28 vdc (Resistive load) 5 amps at 28 vdc (Inductive load) 3 amps at 28 vdc (Lamp load)
Type 7 Contact Arrangement:	Ratings are one half amperage
Mechanical Life:	500,000 cycles
Action:	Momentary snap of push-pull (as specified)
Plunger Travel:	.085 inch (approx.)
Operating Force:	
Ser. 20 & 30	3 to 5 pounds momentary 1/2 to 2 pounds push-pull
Ser. 22 & 32	2 to 3 pounds
Weight	050 pound maximum
Case:	Aluminum alloy. 2001 - T3, anodized in accordance with MIL-A-8625
Plunger:	Glass filled nylon
Body:	Diallyl phthalate in accordance with MIL-M-14
Terminals:	Threaded 2-56 NC-2B
Terminal Hardware:	Solder-type wire terminals, with terminal mounting screws and lockwashers, supplied with each switch.
Mounting:	Basic switch supplied with 1/2-32 UN- 2B nut and internal tooth lockwasher. Switch with mounding adapter C,F,G or H supplied with 5/8-24 UNEF-2B nut and internal tooth lockwasher.
Special:	Additional types of mounting, button styles, colors, and other variations are available on special order.

Amphenol NEXUS Technologies now offers MIL-S-8805/3 type watertight switches that meet IP68 water submersion requirements. This new Hydro-Switch has the same mechanical and electrical properties of our NX300 series switches with the added bonus of being watertight. It can be used as a direct drop-in replacement for designs utilizing current Amphenol NEXUS Technologies' switches.

Amphenol NEXUS Technologies manufactures a wide variety of push-pull and momentary switches for multiple markets and applications. Many of the switches can be incorporated with our connectors for customers who have come to rely on our design capabilities and prefer the tactile feel of our quality switches. The new Hydro-Switch has the same quality customers expect from an Amphenol NEXUS Technologies product.

# **Mouser Electronics**

Authorized Distributor

Click to View Pricing, Inventory, Delivery & Lifecycle Information:

### **Amphenol:**

 NX301GB1R
 MS25089-1GR
 NX201FB2B-61
 NX222CR2R
 NX301001G-31
 NX301EB1B-01
 NX303BB3B

 NX303FB1R-62
 NX321LB1R
 NX303005B
 NX201FB6R
 NX203002B-M
 NX207002B
 NX207CB6B
 NX222002B

 NX227CB6B
 NX301AB1G
 NX301AB1G-00
 NX301CR1R
 NX303CC1B-62
 NX304CB1B-50
 NX307001B

 NX307HB106R-60
 NX323005B
 NX323CB1R
 NX201CR2R
 NX201CR2R-60
 NX302HB1R
 NX303001G-31

 NX304001R
 NX305FB1R-01
 NX307GB1B-00
 NX307HB18-60
 NX3033BB1R
 NX3033CB3R

 NX3044FB1B-60
 NX306001B
 NX307CB1B
 NX307GB1B-62
 NX307GB1R
 NX3030CB3R

 0
 NXS203002R-30
 NX306JB1B
 NX30307GB1B-62
 NX307GB1R
 NX301001B-L-60
 NX301001G

 NX305AB1R-01
 NX321001R
 NX303CR1R
 NX304AB1B-E
 NX301FB1B
 NX301001B-L-60
 NX303005B-32

 0
 NX321001R
 NX303CR1R
 NX304AB1B-E
 NX301FB1B
 NX3012FB1B
 NX3033B1B
 NX3045B1B-32

 0
 NX321001R
 NX3030CR1R
 NX301