

1613548

https://www.phoenixcontact.com/us/products/1613548

Please be informed that the data shown in this PDF document is generated from our online catalog. Please find the complete data in the user documentation. Our general terms of use for downloads are valid.



Device connector front mounting, straight, for standard and SPEEDCON interlock, M17, number of positions: 5+PE, contact connection type: Pin, Axial O-ring, Central fixing, shielded: yes, degree of protection: IP67, number of positions: 6, connection method: Crimp connection, series: ST, Alternative product in accordance with RoHS II without Exemption 6c (Pb < 0.1 %) item no.: 1242776

Your advantages

- · Application-specific wall mounting optionally with thread or anti-rotation protection and lock nut
- Consistent EMC protection for reliable connection solutions in the industrial environment
- · Crimping connection: vibration- and temperature-resistant assembly

Commercial data

Item number	1613548
Packing unit	1 pc
Minimum order quantity	1 pc
Sales key	AB32
Product key	ABRBEL
Catalog page	Page 139 (C-2-2019)
GTIN	4046356400992
Weight per piece (including packing)	33.5 g
Weight per piece (excluding packing)	19.71 g
Customs tariff number	85366990
Country of origin	DE



1613548

https://www.phoenixcontact.com/us/products/1613548

Technical data

Notes

Order information:	Order crimp contacts Ø 1 mm separately			
Safety note				
Safety note	WARNING: The connectors may not be plugged in or disconnected under load. Ignoring the warning or improper use may damage persons and/or property.			
	WARNING: Commission properly functioning products only. The products must be regularly inspected for damage. Decommission defective products immediately. Replace damaged products. Repairs are not possible.			
	WARNING: Only electrically qualified personnel may install and operate the product. They must observe the following safety notes. The qualified personnel must be familiar with the basics of electrical engineering. They must be able to recognize and prevent danger. The relevant symbol on the packaging indicates that only personnel familiar with electrical engineering are allowed to install and operate the product.			
	The products are suitable for applications in plant, controller, and electrical device engineering.			
	 When operating the connectors in outdoor applications, they must be separately protected against environmental influences. 			
	 Assembled products may not be manipulated or improperly opened. 			
	 Only use mating connectors that are specified in the technical data of the standards listed (e.g. the ones listed in the product accessories online at phoenixcontact.com/products). 			
	 When using the product in direct connection with third-party manufacturers, the user is responsible. 			
	 For operating voltages > 50 V AC, conductive connector housings must be grounded 			
	 Ensure that the protective or functional ground has been properly connected. 			
	 VDE 0100/1.97 § 411.1.3.2 and DIN EN 60 204/11.98 § 14.1.3 are applicable when combining several circuits in a cable and/or connector 			
	Only use tools recommended by Phoenix Contact			
	 The installation notes/Design In documents online on the download page at phoenixcontact.com/products must be observed for this product. 			
	 Operate the connector only when it is fully plugged in and interlocked. 			
	 Ensure that when laying the cable, the tensile load on the connectors does not exceed the upper limit specified in the standards. 			
	 Observe the minimum bending radius of the cable. Lay the cable without twisting it. 			
	The connector warms up in normal operation. Depending on the ambient conditions, the surface of the connector can continue to warm up. In this case, the user is responsible for posting			



1613548

https://www.phoenixcontact.com/us/products/1613548

	warnings (e.g. DIN EN ISO 13732-1:2008-12).
ounting	
Mounting type	Front mounting
Mounting	Central fixing
roduct properties	
Product type	Circular connectors (device side)
Series	ST
Application	Power
Number of positions	6
Connection profile	5+PE
Shielded	yes
Coding	N
Thread type	M17
laterial specifications	
Seal material	FPM
lectrical properties	
Contact	
Contact diameter	1 mm
Max. current	14 A
Nominal voltage U_N	630 V
Overvoltage category	III
Degree of pollution	3
Rated surge voltage	6 kV
Contact	
Contact diameter	1 mm
connection data	
Conductor connection	
Connection method	Crimp connection
Contact connection type	Pin
Connector	
Туре	straight
Direction of rotation	Standard
nvironmental and real-life conditions	
Ambient conditions	
Degree of protection	IP67
Ambient temperature (operation)	-40 °C 125 °C



1613548

https://www.phoenixcontact.com/us/products/1613548

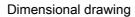
Ambient temperature (storage/transport)	15 °C 25 °C
Altitude	3000 m
Permissible humidity (storage/transport)	50 % 65 %

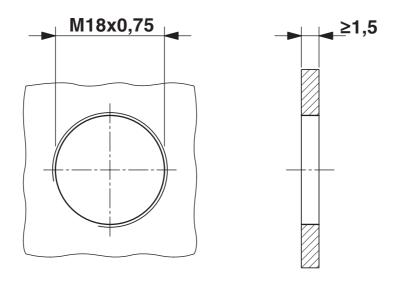


1613548

https://www.phoenixcontact.com/us/products/1613548

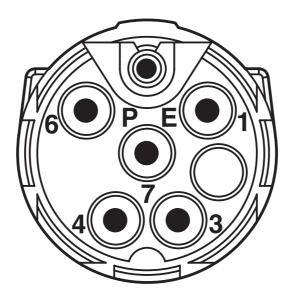
Drawings





Installation dimensions: mounting with thread

Schematic diagram



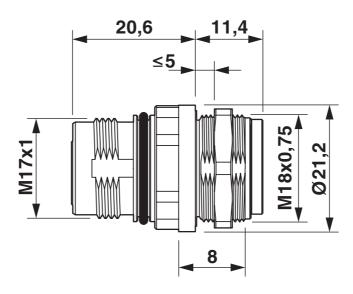
Connector pin assignment



1613548

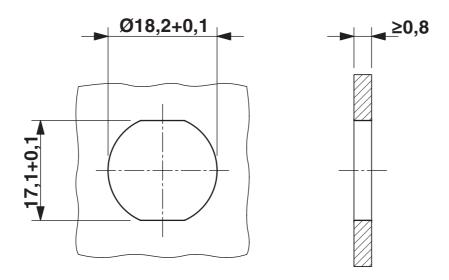
https://www.phoenixcontact.com/us/products/1613548

Dimensional drawing



Dimensional drawing

Dimensional drawing

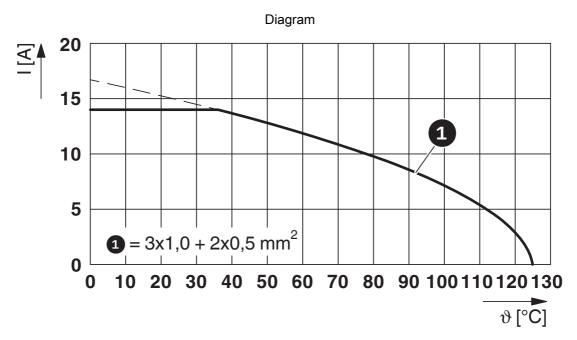


Installation dimensions: mounting with anti-rotation protection and locking nut



1613548

https://www.phoenixcontact.com/us/products/1613548



I = current strength, ϑ = ambient temperature, 3x 14 A + 2x 2 A constant



1613548

https://www.phoenixcontact.com/us/products/1613548

Approvals

To download certificates, visit the product detail page: https://www.phoenixcontact.com/us/products/1613548



cUL Recognized

Approval ID: E335019-20111129



UL Recognized

Approval ID: E335019-20111129

UL Listed Approval ID: E468743-20210825				
	Nominal voltage U_N	Nominal current I _N	Cross section AWG	Cross section mm ²
Power	600 V	10 A	-	18 - 18
Signal	60 V	2 A	-	20 - 20

cUL Listed Approval ID: E468743-20210825				
	Nominal voltage U _N	Nominal current I _N	Cross section AWG	Cross section mm ²
Power	600 V	8 A	18 - 18	-
Signal	60 V	2 A	20 - 20	-

A

UL Recognized

Approval ID: E153698-20140124



cUL Recognized

Approval ID: E153698-20140124

cULus Listed



1613548

https://www.phoenixcontact.com/us/products/1613548

Classifications

ECLASS

	ECLASS-11.0	27440102			
	ECLASS-12.0	27440116			
	ECLASS-13.0	27440116			
ETIM					
	ETIM 9.0	EC002635			
UNSPSC					
	UNSPSC 21.0	39121400			



1613548

https://www.phoenixcontact.com/us/products/1613548

Environmental product compliance

EU RoHS

Fulfills EU RoHS substance requirements	Yes
Exemption	6(c)
China RoHS	
Environment friendly use period (EFUP)	EFUP-50
	An article-related China RoHS declaration table can be found in the download area for the respective article under "Manufacturer declaration". For all articles with EFUP-E, no China RoHS declaration table issued and required.
EU REACH SVHC	
REACH candidate substance (CAS No.)	Lead(CAS: 7439-92-1)
SCIP	9eb99d98-573c-4767-931a-f2f175dd236b



1613548

https://www.phoenixcontact.com/us/products/1613548

Accessories

ST-10KP010 - Crimp contact

1618255

https://www.phoenixcontact.com/us/products/1618255



Crimp contact, Pin, turned, Single contact, contact diameter: 1 mm, crimp range: $0.06~\text{mm}^2$... $0.25~\text{mm}^2$, Alternative product in accordance with RoHS II without Exemption 6c (Pb < 0.1~%) item no.: 1243215

ST-10KP035 - Crimp contact

1618458

https://www.phoenixcontact.com/us/products/1618458



Crimp contact, Pin, turned, contact diameter: 1 mm, crimp range: $0.25 \text{ mm}^2 \dots 1 \text{ mm}^2$, Alternative product in accordance with RoHS II without Exemption 6c (Pb < 0.1 %) item no.: 1243215



1613548

https://www.phoenixcontact.com/us/products/1613548

ST-Z0019 - Color coding

1620621

https://www.phoenixcontact.com/us/products/1620621

Color coding, color: green



ST-Z0020 - Color coding

1620622

https://www.phoenixcontact.com/us/products/1620622

Color coding, color: orange





1613548

https://www.phoenixcontact.com/us/products/1613548

ST-Z0021 - Color coding

1620623

https://www.phoenixcontact.com/us/products/1620623

Color coding, color: black



ST-E2015151 - Flat nut

1613831

https://www.phoenixcontact.com/us/products/1613831

Flat nut, Screw mounting, M18 x 0,75, series: ST, Alternative product in accordance with RoHS II without Exemption 6c (Pb < 0.1 %) item no.: 1242824





1613548

https://www.phoenixcontact.com/us/products/1613548

ST-Z0001 - Contact removal tool

1607770

https://www.phoenixcontact.com/us/products/1607770



Unlocking tool for contact carriers for snapping in the M17 device connectors

ST-Z0014 - Metal protective cap

1616069

https://www.phoenixcontact.com/us/products/1616069



Metal protective cap, M17, degree of protection: IP67, series: ST, Alternative product in accordance with RoHS II without Exemption 6c (Pb < 0.1 %) item no.: 1243010



1613548

https://www.phoenixcontact.com/us/products/1613548

ST-Z0013 - Metal protective cap

1616068

https://www.phoenixcontact.com/us/products/1616068



Metal protective cap, M17, degree of protection: IP67, series: ST, Alternative product in accordance with RoHS II without Exemption 6c (Pb < 0.1~%) item no.: 1243009

PROT-M17PRO-OT-IP20 - Plastic protective cap

1055708

https://www.phoenixcontact.com/us/products/1055708



Plastic protective cap, M17, degree of protection: IP20, series: M17 PRO

Phoenix Contact 2024 © - all rights reserved https://www.phoenixcontact.com

Phoenix Contact USA 586 Fulling Mill Road Middletown, PA 17057, United States (+717) 944-1300 info@phoenixcon.com