TE Internal #: 9-1734774-1


Cable-to-Board, 36 Position, 1 mm [.039 in] Centerline, Vertical, Black, Height 10 mm [.394 in], Width 8.8 mm [.346 in], PCI & PCI


**Express Connectors** 

View on TE.com >

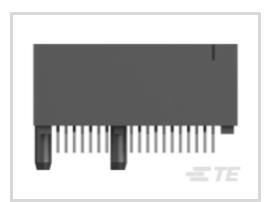


Connectors > PCB Connectors > Card Edge Connectors > PCI & PCI Express Connectors











Connector System: Cable-to-Board

Number of Positions: 36

PCI Generation: 2

Centerline (Pitch): 1 mm [ .039 in ]

Termination Post & Tail Length: 2.3 mm [.091 in]

PCB Contact Termination Area Plating Material Thickness

### **Features**

## Product Type Features

Connector & Contact Terminates To	Printed Circuit Board
Connector System	Cable-to-Board
Configuration Features	
Number of PCB Mount Retention Features	2
Number of Positions	36
PCB Mount Orientation	Vertical
Ejector	Without
Electrical Characteristics	
Operating Voltage	50 VAC
Body Features	
Product Weight	2.55 g[.09 oz]
Primary Product Color	Black
Contact Features	

2.54 μm



Contact Mating Area Plating Material	Gold
PCB Contact Termination Area Plating Material Finish	Matte
PCB Contact Termination Area Plating Material	Tin
Contact Base Material	Phosphor Bronze
Contact Current Rating (Max)	1.1 A
	30 μin
Termination Features	
Termination Method to PCB	Through Hole - Solder
Termination Post & Tail Length	2.3 mm[.091 in]
Mechanical Attachment	

# **Housing Features**

Connector Mounting Type

Housing Material	PA 46
Centerline (Pitch)	1 mm[.039 in]

**Board Mount** 

### Dimensions

Connector Length	25 mm[.984 in]
PCB Thickness (Accepted)	1.57 mm[.062 in]
PCB Thickness (Recommended)	1.6 mm[.063 in]
Connector Height	10 mm[.394 in]
Connector Width	8.8 mm[.346 in]

# **Usage Conditions**

Operating Temperature Range -40 – 85 °C[-40 – 185 °F]	Operating Temperature Range	-40 - 85 °C[-40 - 185 °F]
---	-----------------------------	---------------------------

## **Industry Standards**

Bus Type	PCI Express
PCI Generation	2

### **Packaging Features**

Packaging Quantity	70
Packaging Method	Box & Tray, Tray

# **Product Compliance**

For compliance documentation, visit the product page on TE.com>

EU RoHS Directive 2011/65/EU	Compliant
------------------------------	-----------



EU ELV Directive 2000/53/EC	Compliant
China RoHS 2 Directive MIIT Order No 32, 2016	No Restricted Materials Above Threshold
EU REACH Regulation (EC) No. 1907/2006	Current ECHA Candidate List: JUNE 2024 (241) Candidate List Declared Against: JUNE 2024 (241) Does not contain REACH SVHC
Halogen Content	Not Low Halogen - contains Br or Cl > 900 ppm.
Solder Process Capability	Wave solder capable to 265°C

#### Product Compliance Disclaimer

This information is provided based on reasonable inquiry of our suppliers and represents our current actual knowledge based on the information they provided. This information is subject to change. The part numbers that TE has identified as EU RoHS compliant have a maximum concentration of 0.1% by weight in homogenous materials for lead, hexavalent chromium, mercury, PBB, PBDE, DBP, BBP, DEHP, DIBP, and 0.01% for cadmium, or qualify for an exemption to these limits as defined in the Annexes of Directive 2011/65/EU (RoHS2). Finished electrical and electronic equipment products will be CE marked as required by Directive 2011/65/EU. Components may not be CE marked. Additionally, the part numbers that TE has identified as EU ELV compliant have a maximum concentration of 0.1% by weight in homogenous materials for lead, hexavalent chromium, and mercury, and 0.01% for cadmium, or qualify for an exemption to these limits as defined in the Annexes of Directive 2000/53/EC (ELV). Regarding the REACH Regulation, the information TE provides on SVHC in articles for this part number is based on the latest European Chemicals Agency (ECHA) 'Guidance on requirements for substances in articles' posted at this URL: https://echa.europa.eu/guidance-documents/guidance-on-reach

# **Compatible Parts**





# Customers Also Bought





















### **Documents**

#### **CAD Files**

3D PDF

3D

**Customer View Model** 

ENG\_CVM\_CVM\_9-1734774-1\_F.2d\_dxf.zip

English

**Customer View Model** 

ENG\_CVM\_CVM\_9-1734774-1\_F.3d\_igs.zip

English

**Customer View Model** 

ENG\_CVM\_CVM\_9-1734774-1\_F.3d\_stp.zip

English

By downloading the CAD file I accept and agree to the **Terms and Conditions** of use.

## **Product Specifications**

**Product Specification** 

English