

https://www.phoenixcontact.com/us/products/1627637



Please be informed that the data shown in this PDF document is generated from our online catalog. Please find the complete data in the user documentation. Our general terms of use for downloads are valid.

CHARX connect basic, Fixing frame, Accessories, for attaching to infrastructure charging sockets, Type 2, IEC 62196-2, Front mounting, housing: black, Without logo



Product description

Fixing frame for Infrastructure Socket Outlet

Your advantages

- Developed and produced in accordance with the IATF 16949 automotive standard and ISO 9001
- Individual branding, thanks to the use your own logo
- Reliable protection of your socket outlet from weather and vandalism

Commercial data

Item number	1627637
Packing unit	1 pc
Minimum order quantity	1 pc
Sales key	EM01
Product key	XWBAFC
Catalog page	Page 46 (C-7-2019)
GTIN	4055626346106
Weight per piece (including packing)	40.467 g
Weight per piece (excluding packing)	38.9 g
Customs tariff number	39269097
Country of origin	PL



https://www.phoenixcontact.com/us/products/1627637



Technical data

Product properties

Product type	Fixing frame
Product family	CHARX connect basic
Application	for attaching to infrastructure charging sockets
Туре	Accessories
Affixed logo	Without logo
Charging standard	Type 2
Charging mode	Mode 3, Case B

Dimensions

Width Height	77.2 mm 77.4 mm
Depth	11.5 mm
Dimensional drawing	77,2 40 11.5 8
Bore dimensions	60 mm x 60 mm

Material specifications

Color (Housing)	black (9005)
Material (Housing)	Plastic

Environmental and real-life conditions

Ambient conditions

Ambient temperature (operation)	-30 °C 50 °C
Ambient temperature (storage/transport)	-40 °C 80 °C

Standards and regulations

Standards

Standards/regulations	IEC 62196-2

Mounting

Mounting type Panel-mount frame	Front mounting (rear screw connection)
Thread type	()
Mounting hole diameter	< 7.00 mm (Elongated hole, for spacing see hole pattern)
Screws included in the scope of delivery	M5x20 cylinder head screws

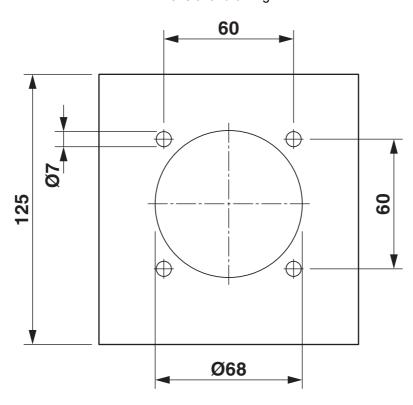
1627637

https://www.phoenixcontact.com/us/products/1627637



Drawings

Dimensional drawing



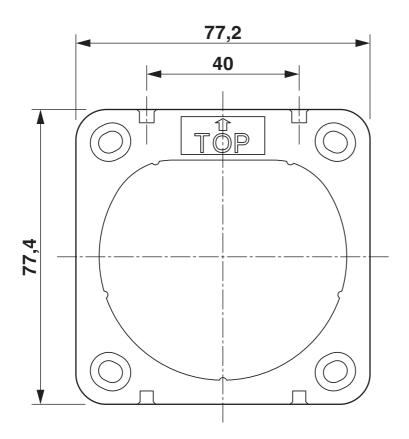
Hole image

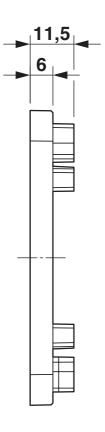
1627637

https://www.phoenixcontact.com/us/products/1627637



Dimensional drawing



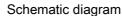


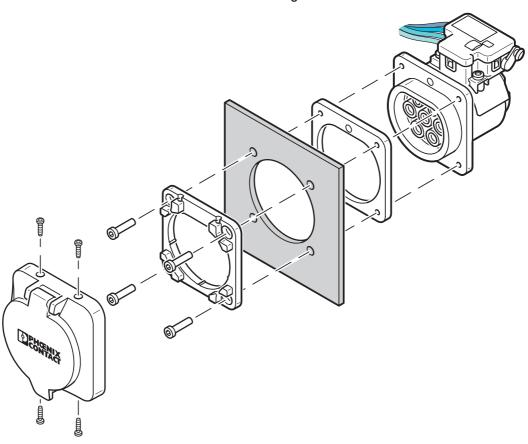
Dimensional drawing

1627637

https://www.phoenixcontact.com/us/products/1627637







Rear mounting with front protective cover screw connection

The screw connection for a protective cover (EV-T2SC-EM) from the accessories range only supports front mounting with a corresponding fixing frame (EV-T2SF-EM). The panel thickness must not exceed 5 mm. The sealing frame that is slid on from the rear must contact the housing panel flush with the flat side and must completely surround the infrastructure socket outlet.



https://www.phoenixcontact.com/us/products/1627637



Classifications

ECLASS

	ECLASS-11.0	27144792
	ECLASS-12.0	27144792
	ECLASS-13.0	27144792
ET	TIM	
	ETIM 9.0	EC002884
LIN	USPSC	

UNSPSC

UNSPSC 21.0	39121500
-------------	----------



https://www.phoenixcontact.com/us/products/1627637



Environmental product compliance

EU RoHS

Fulfills EU RoHS substance requirements	Not applicable, No electrical and electronic equipment (EEE), cannot be used in EEE
EU REACH SVHC	
	No substance above 0.1 wt%

Phoenix Contact 2024 © - all rights reserved https://www.phoenixcontact.com

Phoenix Contact USA 586 Fulling Mill Road Middletown, PA 17057, United States (+717) 944-1300 info@phoenixcon.com