

### Micro-MaTch | Micro-MaTch Industrial

TE Internal #: 215460-4

Cable-to-Board, 4 Position, 2.54 mm [.1 in] Centerline, Right Angle,

Through Hole - Solder, 2 Row, Micro-MaTch Industrial, Ribbon

Cable Connectors

View on TE.com >

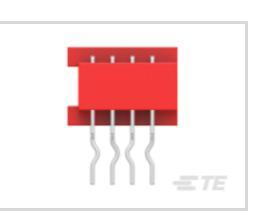



Connectors > PCB Connectors > Wire-to-Board Connectors > FFC, FPC & Ribbon Connectors > Ribbon Cable Connectors











Connector System: Cable-to-Board

Number of Positions: 4

Centerline (Pitch): 2.54 mm [.1 in]

PCB Mount Retention: With

PCB Mount Retention Type: Kinked Legs

### **Features**

### **Product Type Features**

Ribbon Cable Connector Type	Female-on-Board
Connector Product Type	Connector Assembly
Connector System	Cable-to-Board
Connector & Housing Type	Receptacle
Connector & Contact Terminates To	Printed Circuit Board
Configuration Features	
Number of Positions	4
PCB Mount Orientation	Right Angle
Number of Rows	2
Electrical Characteristics	
Insulation Resistance	1000 MΩ

## **Body Features**

Operating Voltage

Primary Product Color	Red	

100 VAC



Connector Profile	Standard
Contact Features	
PCB Contact Termination Area Plating Material Thickness	3 – 5 μm[118.11 – 196.85 μin]
Contact Layout	Staggered
Contact Type	Receptacle
Contact Mating Area Plating Material Thickness	3 – 5 μm[118.11 – 196.85 μin]
Contact Mating Area Plating Material	Tin
PCB Contact Termination Area Plating Material Finish	Matte
Contact Mating Area Plating Material Finish	Matte
Contact Underplating Material	Nickel
PCB Contact Termination Area Plating Material	Tin
Contact Base Material	Phosphor Bronze
Contact Current Rating (Max)	1.5 A
Termination Features	
Termination Method to PCB	Through Hole - Solder
Mechanical Attachment	
Mating Alignment	With
PCB Mount Alignment	Without
PCB Mount Retention	With
PCB Mount Retention Type	Kinked Legs
Mating Alignment Type	Polarization
Mating Retention	Without
Connector Mounting Type	Board Mount
Housing Features	
Mating Entry Location	Side
Housing Material	Glass-Filled PBT
Centerline (Pitch)	2.54 mm[.1 in]
Dimensions	
Row-to-Row Spacing	1.5 mm[.059 in]
Usage Conditions	
Operating Temperature Range	-40 - 105 °C[-40 - 221 °F]
Operation/Application	

# Operation/Application



Circuit Application	Signal
Industry Standards	
UL Rating	Recognized
Compatible With Agency/Standards Products	UL
Compatible With Approved Standards Products	UL E28476
UL Flammability Rating	UL 94V-0
Packaging Features	
Packaging Quantity	2500
Packaging Method	Reel

### **Product Compliance**

For compliance documentation, visit the product page on TE.com>

EU RoHS Directive 2011/65/EU	Compliant
EU ELV Directive 2000/53/EC	Compliant
China RoHS 2 Directive MIIT Order No 32, 2016	No Restricted Materials Above Threshold
EU REACH Regulation (EC) No. 1907/2006	Current ECHA Candidate List: JUNE 2024 (241) Candidate List Declared Against: JUNE 2024 (241) Does not contain REACH SVHC
Halogen Content	Not Low Halogen - contains Br or Cl > 900 ppm.
Solder Process Capability	Wave solder capable to 265°C

#### Product Compliance Disclaimer

This information is provided based on reasonable inquiry of our suppliers and represents our current actual knowledge based on the information they provided. This information is subject to change. The part numbers that TE has identified as EU RoHS compliant have a maximum concentration of 0.1% by weight in homogenous materials for lead, hexavalent chromium, mercury, PBB, PBDE, DBP, BBP, DEHP, DIBP, and 0.01% for cadmium, or qualify for an exemption to these limits as defined in the Annexes of Directive 2011/65/EU (RoHS2). Finished electrical and electronic equipment products will be CE marked as required by Directive 2011/65/EU. Components may not be CE marked. Additionally, the part numbers that TE has identified as EU ELV compliant have a maximum concentration of 0.1% by weight in homogenous materials for lead, hexavalent chromium, and mercury, and 0.01% for cadmium, or qualify for an exemption to these limits as defined in the Annexes of Directive 2000/53/EC (ELV). Regarding the REACH Regulation, the information TE provides on SVHC in articles for this part number is based on the latest European Chemicals Agency (ECHA) 'Guidance on requirements for substances in articles' posted at this URL: https://echa.europa.eu/guidance-documents/guidance-on-reach

# Compatible Parts









# Also in the Series | Micro-MaTch Industrial










Connector Contacts(4)

Insertion & Extraction Tools(1)

Pluggable I/O Cable Assemblies(52)



# Customers Also Bought



TE Part #5-103669-1 02 MTE HDR SRST LATCH W/HLDWN



TE Part #8-215460-8 MICRO-MATCH FSID P



TE Part #1775485-1 Battery Holder, 3.6mm, BLK,low profile





TE Part #7-1879338-3 CPF 0603 150K 1% 50PPM 1K RL



TE Part #3-1625890-0 2W SM M/OX 5% 220K



TE Part #9-1625867-5 RP 1J 0.166W 60R4 0.1% 25PPM 1K RL





TE Part #214017-E SRCP 1,27 4 M 1 SMD 137 E1 094 \* GU-H KL

### **Documents**

### **Product Drawings**

MICRO-MATCH FEM.SE

English

#### **CAD Files**

3D PDF

3D

**Customer View Model** 

ENG\_CVM\_CVM\_215460-4\_J.2d\_dxf.zip

English

**Customer View Model** 

ENG\_CVM\_CVM\_215460-4\_J.3d\_igs.zip

English

**Customer View Model** 

ENG\_CVM\_CVM\_215460-4\_J.3d\_stp.zip

English

By downloading the CAD file I accept and agree to the **Terms and Conditions** of use.

### Datasheets & Catalog Pages

Micro-MaTch Catalog

English

**Ribbon Cable Interconnect Solutions** 

English

Centerline Micro-Match Connector Series

English

# **Product Specifications**

**Product Specification** 

English

### **Agency Approvals**

**UL Report** 

English